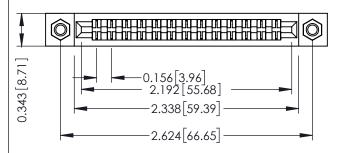
Mounting Option
M3-0.5 Metric Threaded Inserts

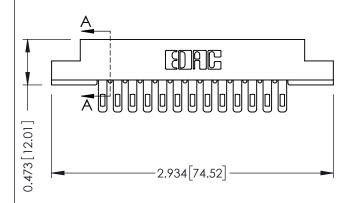
**Contact Detail** 

Wire Hole .087x.013(2.21x0.33) - Tail LG .282(7.16) .156 [3.96] Contact Spacing x .200 [5.08] Row Spacing THIS IS A C.A.D. GENERATED DRAWING DO NOT MAKE MANUAL REVISIONS TO MAS ER.

ISSUE NUMBER

ORIGINAL





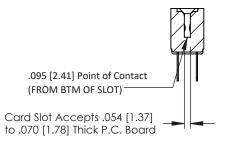
## **See Accompanying Pages for:**

- Contact Bend Details
- Mounting Options

SECTION A-A

307 ENG MASTER
DATE: AUG. 11/09

SHEET 1 OF 3



J.LEE

307 Assembly

NTS

307 / 357 Card Edge Connector Part Number: 307-026-400-207		AC
		DF
		СН
COOO EDAC INC	THESE DRAWINGS AND SPECIFICATIONS ARE THE PROPERTY OF EDAC INCAND	SC
TORONTO, ONTARIO CANADA	SHALL NOT BE REPRODUCED,OR COPIED OR USED AS THE BASIS FOR THE	DF
YOUR CONNECTION TO QUALITY & SERVICE	MANUFACTURE OR SALE OF APPARATUS	



