Mounting Option
M3-0.5 Metric Threaded Inserts

**Contact Detail** 

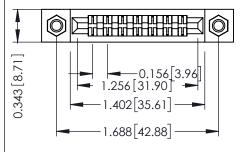
Extender Board Bend (Code 422 Contacts)
.156 [3.96] Contact Spacing x .200 [5.08] Row Spacing

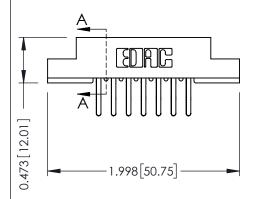
THIS IS A C.A.D. GENERATED DRAWING DO NOT MAKE MANUAL REVISIONS TO MAS

ER. C

ISSUE NUMBER

ORIGINAL





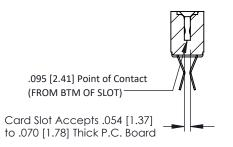
## **See Accompanying Pages for:**

- Contact Bend Details
- Mounting Options

## SECTION A-A

307 ENG MASTER
DATE: AUG. 11/09

SHEET 1 OF 3



ACAD REFERENCE NO.

NTS

J.LEE

307 Assembly

307 / 357 Card Edge Connector		
_		
Part Number: 307-014-460-207		
	EDAC INC TORONTO, ONTARIO CANADA	THESE DRAWINGS AND SPECIFICATIONS ARE THE PROPERTY OF EDAC INC.,AND SHALL NOT BE REPRODUCED,OR COPIED OR USED AS THE BASIS FOR THE

YOUR CONNECTION TO QUALITY & SERVICE WITHOUT WRITTEN PERMISSION.



