

STELLA-A

Type II and III beam for street lighting. Compatible with up to 23 mm LES size COBs. Variant with black frame.

SPECIFICATION:

Dimensions	Ø 90.0 mm
Height	22 mm
Fastening	screw
Ingress protection classes	IP67
ROHS compliant	yes 🛈



MATERIALS:

Component	Type	Material	Colour	Finish
STELLA-A	Single lens	Silicone	clear	
STELLA-FRAME	Holder	PA66	black	

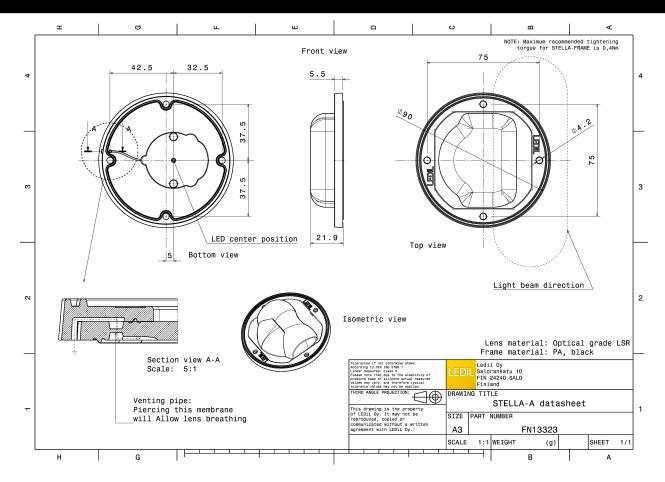
ORDERING INFORMATION:

Component		Qty in box	MOQ	MPQ	Box weight (kg)
FN13323_STELLA-A	Single lens	100	50	10	6.6
» Box size:					

1/12

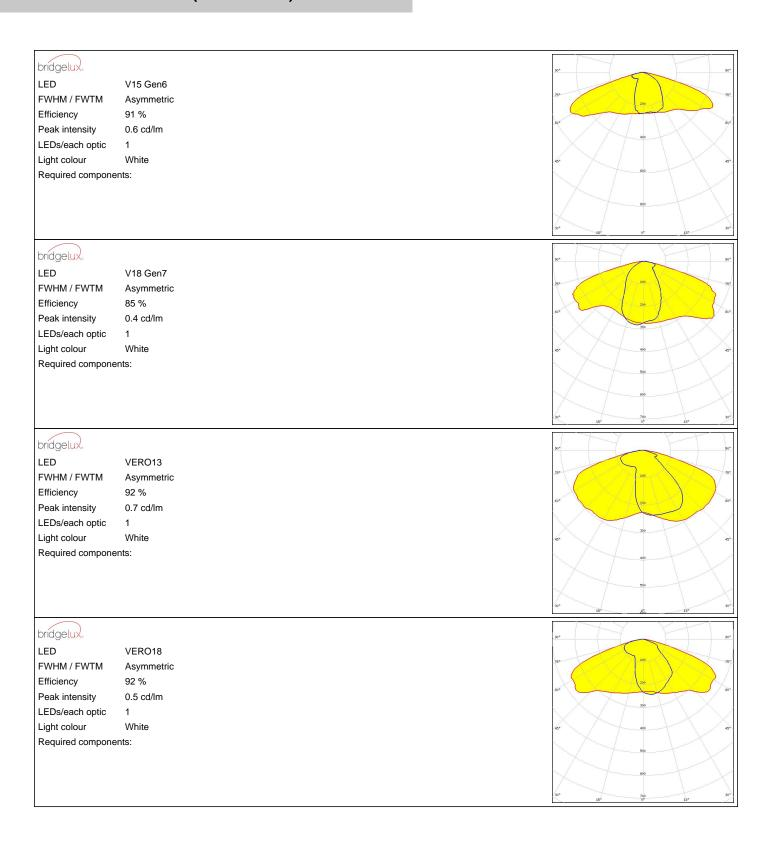


PRODUCT DATASHEET FN13323_STELLA-A



See also our general installation guide: www.ledil.com/installation_guide



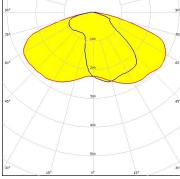




CITIZEN

ED CLL03x/CLU03x
FWHM / FWTM Asymmetric
Efficiency 92 %
Peak intensity 0.6 cd/lm
LEDs/each optic 1
Light colour White
Required components:





CITIZEN

Bender Wirth: 433 Typ L1

LED CLU700/701/702/703

FWHM / FWTM Asymmetric

Efficiency 89 %

Peak intensity 1.4 cd/lm

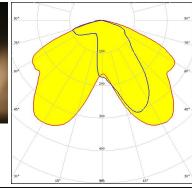
LEDs/each optic 1

Light colour White

Required components:

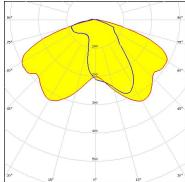
Bender Wirth: 434 Typ L1





CITIZEN

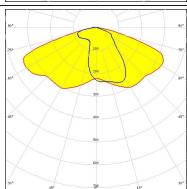
LED CLU710/711
FWHM / FWTM Asymmetric
Efficiency 89 %
Peak intensity 1 cd/lm
LEDs/each optic 1
Light colour White
Required components:



CITIZEN

LED CLU720/721/723 FWHM / FWTM Asymmetric

Efficiency %
Peak intensity 0.7 cd/lm
LEDs/each optic 1
Light colour White
Required components:



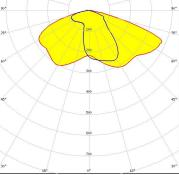


CITIZEN

LED CLU720/721/723
FWHM / FWTM Asymmetric
Efficiency 91 %
Peak intensity 0.8 cd/lm
LEDs/each optic 1
Light colour White
Required components:

Bender Wirth: 433 Typ L1

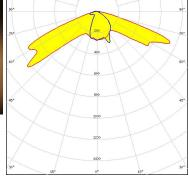




CREE & LED

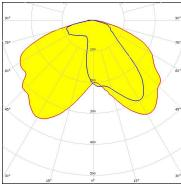
LED CXA/B 15xx
FWHM / FWTM Asymmetric
Efficiency 92 %
Peak intensity 0.9 cd/lm
LEDs/each optic 1
Light colour White
Required components:
Bender Wirth: 441 Typ L1





CREE - LED

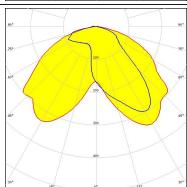
LED CXA/B 15xx
FWHM / FWTM Asymmetric
Efficiency 92 %
Peak intensity 1.1 cd/lm
LEDs/each optic 1
Light colour White
Required components:



CREE - LED

LED CXA/B 15xx
FWHM / FWTM Asymmetric
Efficiency 89 %
Peak intensity 1 cd/lm
LEDs/each optic 1
Light colour White
Required components:

C14305_STELLA-CLAMP-CXA15-18



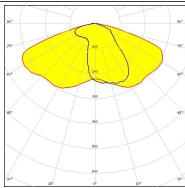


CREE \$\text{LED}

LED CXA/B 1816 & CXA/B 1820 & CXA 1850

FWHM / FWTM Asymmetric
Efficiency 89 %
Peak intensity 0.7 cd/lm
LEDs/each optic 1
Light colour White
Required components:

Bender Wirth: 437 Typ L1

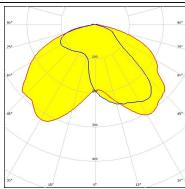


CREE & LED

LED CXA/B 1816 & CXA/B 1820 & CXA 1850

FWHM / FWTM Asymmetric
Efficiency 92 %
Peak intensity 0.7 cd/lm
LEDs/each optic 1
Light colour White
Required components:

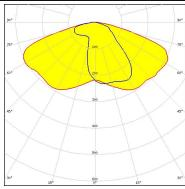
C14305_STELLA-CLAMP-CXA15-18



CREE - LED

LED CXA/B 1816 & CXA/B 1820 & CXA 1850

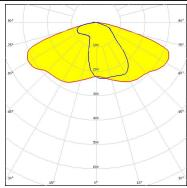
FWHM / FWTM Asymmetric
Efficiency 87 %
Peak intensity 0.7 cd/lm
LEDs/each optic 1
Light colour White
Required components:



CREE - LED

LED CXA/B 1816 & CXA/B 1820 & CXA 1850

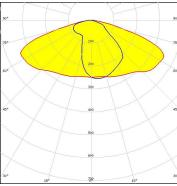
FWHM / FWTM Asymmetric
Efficiency 87 %
Peak intensity 0.6 cd/lm
LEDs/each optic 1
Light colour White
Required components:





CREE - LED

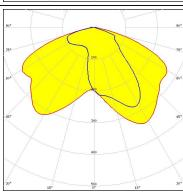
LED CXA/B 25xx
FWHM / FWTM Asymmetric
Efficiency 93 %
Peak intensity 0.5 cd/lm
LEDs/each optic 1
Light colour White
Required components:



MUMILEDS

LED LUXEON CoB 1202/1203

FWHM / FWTM Asymmetric
Efficiency 88 %
Peak intensity 0.9 cd/lm
LEDs/each optic 1
Light colour White
Required components:
Bender Wirth: 438 Typ L1

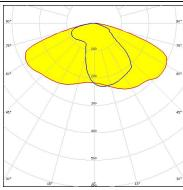


DESCRIPTION LUMILEDS

LED LUXEON CoB 1208

FWHM / FWTM Asymmetric

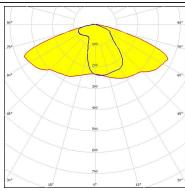
Efficiency %
Peak intensity 0.3 cd/lm
LEDs/each optic 1
Light colour White
Required components:



LUMINUS

LED CxM-14 (19x19)
FWHM / FWTM Asymmetric
Efficiency 90 %

Peak intensity 0.6 cd/lm LEDs/each optic 1
Light colour White Required components:

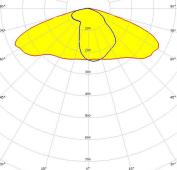






LED CxM-18 (21.5x21.5)

FWHM / FWTM Asymmetric
Efficiency 89 %
Peak intensity 0.5 cd/lm
LEDs/each optic 1
Light colour White

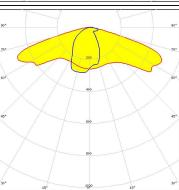


WNICHIA

Required components:

LED COB J-Type
FWHM / FWTM Asymmetric
Efficiency 87 %
Peak intensity 0.5 cd/lm
LEDs/each optic 1

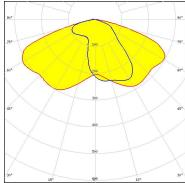
Light colour White Required components:



*M***NICHIA**

LED COB L-Type (LES 11)

FWHM / FWTM Asymmetric
Efficiency 89 %
Peak intensity 0.7 cd/lm
LEDs/each optic 1
Light colour White
Required components:
Bender Wirth: 438 Typ L1



WNICHIA

LED COB L-Type (LES 9)

FWHM / FWTM Asymmetric

Efficiency 90 %

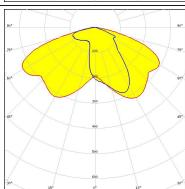
Peak intensity 0.9 cd/lm

LEDs/each optic 1

Light colour White

Required components:

Bender Wirth: 438 Typ L1



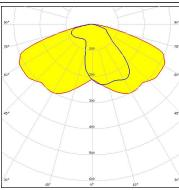


OSRAM

LED Soleriq S13 FWHM / FWTM Asymmetric

Efficiency 91 % Peak intensity 0.7 cd/lm

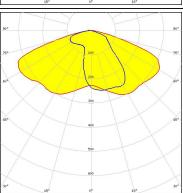
LEDs/each optic Light colour White Required components:



OSRAM

LED Soleriq S13 FWHM / FWTM Asymmetric Efficiency 92 % Peak intensity 0.7 cd/lm LEDs/each optic 1

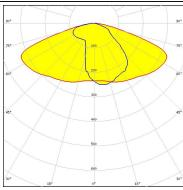
White Light colour Required components: Bender Wirth: 437 Typ L1



OSRAM Opto Semiconductor

LED Soleriq S19 FWHM / FWTM Asymmetric Efficiency 90 % Peak intensity 0.5 cd/lm LEDs/each optic

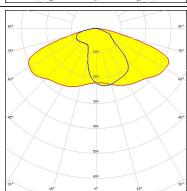
Light colour White Required components:



SAMSUNG

LC016D / LC019D / LC026D / LC033D

FWHM / FWTM Asymmetric 87 % Efficiency Peak intensity 0.5 cd/lm LEDs/each optic White Light colour Required components:

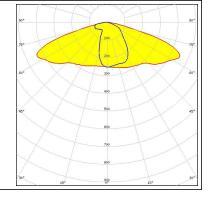




SHARP

LED Mega Zenigata (GW6DME)

FWHM / FWTM Asymmetric
Efficiency 90 %
Peak intensity 0.6 cd/lm
LEDs/each optic 1
Light colour White
Required components:





OPTICAL RESULTS (SIMULATED):

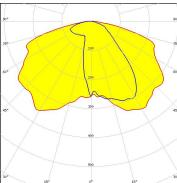
bridgelux

LED V10 Gen7 FWHM / FWTM Asymmetric Efficiency 89 %

Peak intensity 0.6 cd/lm LEDs/each optic

Light colour White Required components:

Bender Wirth: 486 Typ L1

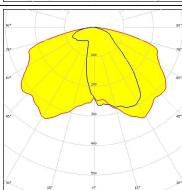


bridgelux.

LED V13 Gen7 FWHM / FWTM Asymmetric Efficiency 89 % Peak intensity 0.6 cd/lm

LEDs/each optic 1 White Light colour

Required components: Bender Wirth: 477 Typ L1

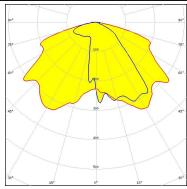


CITIZEN

CLL02x/CLU02x (LES10)

FWHM / FWTM Asymmetric Efficiency 85 % Peak intensity 0.6 cd/lm LEDs/each optic 1 Light colour White

Required components:

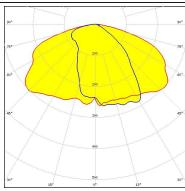


CITIZEN

CLL04x/CLU04x FWHM / FWTM Asymmetric 83 % Efficiency

Peak intensity 0.3 cd/lm LEDs/each optic White Light colour

Required components:





PRODUCT DATASHEET FN13323_STELLA-A

GENERAL INFORMATION:

NOTE: The typical beam angle will be changed by different color, chip size and chip position tolerance. The typical total beam angle is the full angle measured where the luminous intensity is half of the peak value.

Due to use of high power COB's with this product, special attention to proper thermal design is highly recommended. LEDiL has no liability for direct, indirect or consecutive damages arising from the LEDiL products being used outside of the recommended temperature range.

MATERIALS:

As part of our continuous research and improvement processes, and to ensure the best possible quality and availability of our products, LEDiL reserves the right to change material grades without notice.

PRODUCT DATA USER AGREEMENT AND DISCLAIMER:

The measured data in the provided downloadable LEDiL Product Datasheets and Mechanical 2D-Drawings is rounded and provided as reference for planning. LEDiL Oy's optical specifications have been verified by conducting performance testing of the products in accordance with the company's quality system. The reported data are averaged results of multiple measurements with typical variation. LEDiL Oy reserves the right to without prior notification make changes and improvements to its products.

LEDiL Oy assumes neither warranty, nor guarantee nor any other liability of any kind for the contents and correctness of the provided data. The provided data has been generated with highest diligence but the provided data may in reality not represent the complete possible variation range of all intrinsic parameters. Therefore, in certain cases a deviation from the provided data could occur.

LEDiL Oy reserves the right to undertake technical changes of its products without further notification which could lead to changes in the provided data. LEDiL Oy assumes no liability of any kind for the possible deviation from any provided data or any other damage resulting from the usage of the provided data.

The user agrees to this disclaimer and user agreement with the download or usage of the provided files.

LEDIL Oy

Joensuunkatu 13 FI-24240 SALO Finland

LEDiL Inc.

228 West Page Street Suite D Sycamore IL 60178 USA

Ledil Optics Technology (Shenzhen) Co., Ltd.

405 , Block B Casic Motor Building Shenzhen 518057 P.R.CHINA

Local sales and technical support

www.ledil.com/ where_to_buy

Shipping locations

Salo, Finland Hong Kong, China

Distribution Partners

12/12

www.ledil.com/ where_to_buy