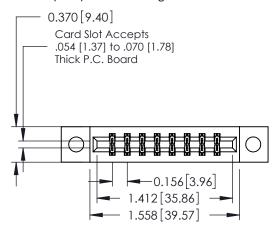
Mounting Option

04-.156 (3.96) Dia. Mounting Holes



Contact Detail

541-Wire Wrap .025 Sq.(0.64 Sq.) - Tail LG=.750(19.05) .156 [3.96] Contact Spacing x .200 [5.08] Row Spacing

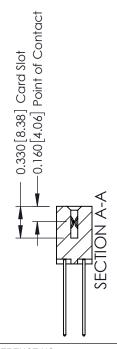
THIS IS A C.A.D. GENERATED DRAWING DO NOT MAKE MANUAL REVISIONS TO MASTER.

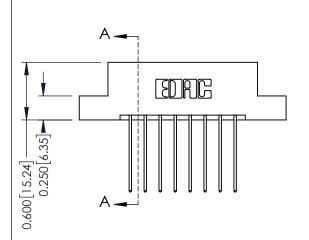


ISSUE NUMBER

ORIGINAL

1





See Accompanying Pages for:

- **Contact Bend Details**
- **Mounting Options**

337 / 387 Series Card Edge Connector			
Part Number: 337-016-541-204			



EDAC INC TORONTO, ONTARIO CANADA

THESE DRAWINGS AND SPECIFICATIONS ARE THE PROPERTY OF EDAC INC., AND SHALL NOT BE REPRODUCED, OR COPIED OR USED AS THE BASIS FOR THE MANUFACTURE OR SALE OF APPARATUS WITHOUT WRITTEN PERMISSION.

ACAD REFERENCE NO.	337 EN	G MASTER
DRAWN: J.LEE	DATE: OC	CT. 06/09
CHECKED:	DATE:	
SCALE: NTS	SHEET	OF 3
DRAWING NUMBER		ISSUE
337 Assembly		1



ISSUE NUMBER

ORIGINAL

1



337 / 387 Series Card Edge Connector Contact Bend Detail		ACAD REFERENCE NO.	337 ENG	G MASTER
		DRAWN: J.LEE	DATE: OC	T. 06/09
		CHECKED:	DATE:	
TORONTO, ONTARIO CANADA ARE THE SHALL NC OR USED MANUFAC	THESE DRAWINGS AND SPECIFICATIONS ARE THE PROPERTY OF EDAC INCAND	SCALE: NTS	SHEET	2 OF 3
	ARE THE PROPERTY OF EURA INC., AND TE REPRODUCED, OR COPIED OR USED AS THE BASIS FOR THE MANUFACTURE OR SALE OF APPARATUS WITHOUT WRITTEN PERMISSION.	DRAWING NUMBER		ISSUE
		337 Assembly		1

