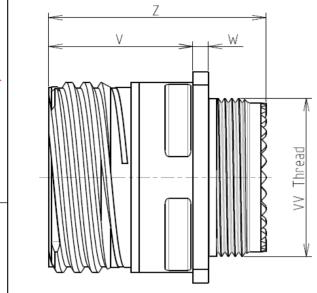
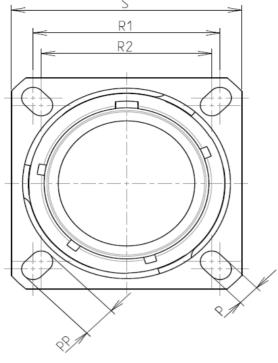
I	۵	г	m	D	0	







LAYOUT SHOWN AS

Keying Shown as example

## CHARACTERISTICS

-Salt Spray

BASIC SERIES:

SHELL SIZE : 19

SHELL TYPE : Square Flange Receptacle

PLATING : X = Without Plating

Н

CONTACT TYPE : Standard Crimp Contact

4

ယ

 $\sim$ 

-Standard : Based on MIL-DTL-38999 Series III

-Shell Material	: Composite				
-Shell Plating	: Without Plating				
-Insulator	: Thermoplastic				
-Contacts	: Copper Alloy				
-Seals & Grommet	: Silicon Elastomer				
-Contact Plating	: Gold over copper Alloy 0.8 $\mu m$ minimum				
-Durability	: 500 Mating cycles				
-Delivered with Souriau contacts and Accessories					
-Temperature Range	65°C to +175°C				

: 2000 hours

8D 0

G

19

Х

28

Ρ

F

В

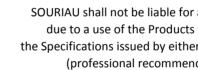
Connector dimension				
Nominal				
3.25±0.2				
4.93±0.2				
29.36				
26.97				
36.5±0.3				
20.83+0/-1.25				
2.1/2.5				
31.5 Max				
M28x1-6g				


**ORIENTATION : B** 

CONTACT TYPE : PIN(500 Matings)

Е

CONTACT LAYOUT : 19-28





	σ		А		
					4
AS EXA	AMPLE				3
· any r	non-conformit	ty or damage			
s which does not comply with er of the Parties or by a third party adation, technical notice.)					
untry FR	Jurisd	liction & Con Not Listed			2
9X28PB					
		CUSTOME	R DRAWING	MOD N°	
site Receptacle 8D series					
ar :	NPRDS / PROJECT				
859 This document is the property of					
J.COM it must not be reproduced or communicated without permission					
	DRG N°	I		SHEET	
X2	8PB-C		A	1/2	J
	В	I	A		

	T	۵	н <b>г</b>	п		C	
		Contact Layout					Panel Cutout
4					Ā	SQUARE FLANGE RECEPTACLE (T REAR MOUNTING	
	Contact Contact k   position X-axis   ID (mm)   A +.066 (1.68)   B +.189 (4.80)	$\begin{array}{c c} & & & & & \\ & & & & \\ & & & & \\ & & & & \\ & & & & \\ & & & \\ & & & \\ & & & & \\ & & & & \\ & & & \\ & & & & \\ & & & & \\ & & & & \\ & & & & \\ & & & & \\ & & & & \\ & & & & \\ & & & & \\ & & & & \\ & & & & \\ & & & & \\ & & & & \\ & & &$			₩ 22 -		
ω	$\begin{array}{c} {\rm C} & +268(7.26)\\ {\rm D} & +345(8.76)\\ {\rm E} & +357(9.07)\\ {\rm F} & +321(8.15)\\ {\rm G} & +242(6.15)\\ {\rm H} & +130(3.30)\\ {\rm J} & +000(0.00)\\ {\rm K} & -120(3.30)\\ {\rm L} & -242(6.15)\\ {\rm M} & -321(8.15)\\ {\rm N} & -357(9.07)\\ {\rm P} & -345(8.76)\\ \end{array}$	$\begin{array}{rrrrrrrrrrrrrrrrrrrrrrrrrrrrrrrrrrrr$					Dim ØA ØAA R1 ØT
	-					SOLIBIALL shall n	ot be liable for any
N						due to a use o the Specifications	of the Products whi
						Р	N: 8D019X
					A 02-11-20 ISS DATE Designed By:	16 First Release Latest modification Date:	n - by
					TITLE		Composite
-					SCALE NA		General linear Tolerances: ±
					SOURIA	J www.	SOURIAU.C
					FORMAT A3	]	SOURIAU 8D019X2
l	Н	G	F	E	D	С	

