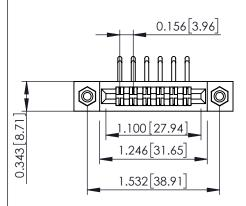
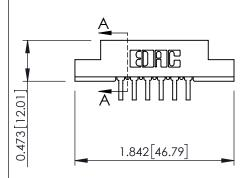
Mounting Option
#4-40 Unified Threaded Inserts

**Contact Detail** 

90 Degree Bend (Code 422 and 440 Contacts) .156 [3.96] Contact Spacing x .200 [5.08] Row Spacing THIS IS A C.A.D. GENERATED DRAWING DO NOT MAKE MANUAL REVISIONS TO MA

ORIGINAL

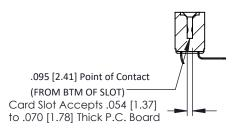




## **See Accompanying Pages for:**

- Contact Bend Details
- Mounting Options

SECTION A-A



307 / 357 Card Edge Connector Part Number: 307-012-459-208		ACAD REFERENCE NO. 307 ENG MAST			
		DRAWN:	J.LEE	DATE: AU	G. 11/0
		CHECKED	):	DATE:	
TORONTO, ONTARIO CANADA	THESE DRAWINGS AND SPECIFICATIONS ARE THE PROPERTY OF EDAC INC.,AND SHALL NOT BE REPRODUCED,OR COPIED OR USED AS THE BASIS FOR THE MANUFACTURE OR SALE OF APPARATUS WITHOUT WRITTEN PERMISSION.	SCALE:	NTS	SHEET '	1 OF
		DRAWING	NUMBER		ISSU
		307 Assembly			1



