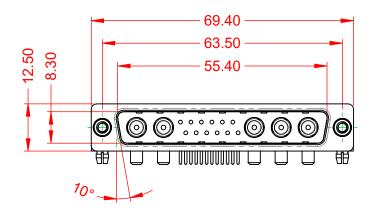
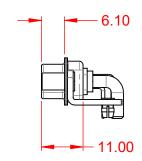
TOLERANCE UNLESS OTHERWISE SPECIFIED .X ±0.25 .XX ±0.13 .XXX ±0.05

THIS IS A C.A.D. GENERATED DRAWING DO NOT MAKE MANUAL REVISIONS TO MASTER.



ISSUE NUMBER ORIGINAL





NOTES:

MATERIAL:

THERMOPLASTIC POLYESTER, UL94V-0 **HOUSING:**

SHELL: STEEL, TIN PLATED

CONTACT: COPPER ALLOY, GOLD FLASH PLATED

OPERATING TEMPERATURE: -55°C ~ 125°C

POWER/CO-AX CONTACT RATING: 30A (CURRENT)

(IF PRESENT)

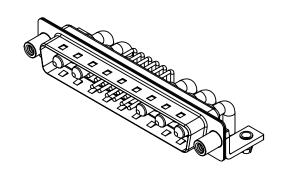
SIGNAL CONTACT CURRENT RATING: 5A PER CONTACT

SIGNAL CONTACT RESISTANCE: $10m\Omega$ MAX.

INSULATOR RESISTANCE: 5000MΩ min.

DIELECTRIC

WITHSTANDING VOLTAGE: 1000V AC rms



| — 10.6 | | | | | | | | |
|--------|--|----------|------|------|---|----------|----------|--|
| | <u> </u> | <u>-</u> | | II'T | | <u> </u> | <u>-</u> | |
| 3.20 | • | 0 | | |) | 0 | 0 | |

COMBINATION D-SUB



EDAC INC TORONTO, ONTARIO CANADA

THESE DRAWINGS AND SPECIFICATIONS ARE THE PROPERTY OF EDAC INC..AND SHALL NOT BE REPRODUCED, OR COPIED OR USED AS THE BASIS FOR THE MANUFACTURE OR SALE OF APPARATUS WITHOUT WRITTEN PERMISSION.

| SW REFERENCE NO.: 629 C | 629 COMBO ASSEMBLY | | | | | |
|-------------------------|--------------------|--|--|--|--|--|
| DRAWN: C.B | DATE: JAN. 01/2019 | | | | | |
| CHECKED: | DATE: | | | | | |
| SCALE: (IN C.A.D. 1:1) | SHEET 1 OF 2 | | | | | |
| DRAWING NUMBER: 629-17W | 5240-3T5 ISSUE | | | | | |

629-17W5240-3T5

PART NUMBER:



THIS SERIES FULLY CONFORMS TO THE EUROPEAN UNION DIRECTIVES 2011/65/EU FOR RoHS COMPLIANCY.

TOLERANCE UNLESS OTHERWISE SPECIFIED

.X ±0.25 .XX ±0.13 .XXX ±0.05

THIS IS A C.A.D. GENERATED DRAWING DO NOT MAKE MANUAL REVISIONS TO MASTER.



ISSUE NUMBER (1) **ORIGINAL**

00

(COO) o

0 (.0.

2W2

2WK2

5W1

000)0 3W3

0000) 0 lοſ 3WK3

0.::0 7W2

(;;;o;;;) o

11W1

000000 5W5

000 ...0 9W4

000::::0

13W3

0......0

o(::::::0:::::: 21W1

17W2



000:::::000

17W5

00000000 8W8

000:::::0 25W3

O :::::::::::: O 27W2


0000000

21W4

0000000 24W7



36W4





43W2

47W1

COMBINATION D-SUB

EDAC INC TORONTO, ONTARIO CANADA YOUR CONNECTION TO QUALITY & SERVICE

THESE DRAWINGS AND SPECIFICATIONS ARE THE PROPERTY OF EDAC INC..AND SHALL NOT BE REPRODUCED,OR COPIED OR USED AS THE BASIS FOR THE MANUFACTURE OR SALE OF APPARATUS WITHOUT WRITTEN PERMISSION.

| | SW REFERENCE NO.: | 629 COMBO ASSEMBLY | | | | | |
|---|-------------------|--------------------|-------|------|-------|----|--|
| | DRAWN: C.B | | DATE: | JAN. | 01/20 | 19 | |
| | CHECKED: | | DATE: | | | | |
| | SCALE: N.T.S | | SHEET | 2 | OF | 2 | |
|) | DRAWING NUMBER: | 5240-3T5 | 5 | | ISSUE | | |

629-17W5240-3T5

PART NUMBER: