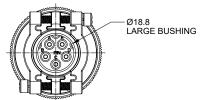


REVISIONS									
REV	V ECO DESCRIPTION		DATE	BY	APPR				
A1	RELEASED		11NOV2020	J. HEAD	DH				



NOTES: UNLESS OTHERWISE SPECIFIED

1. PLUG MATERIAL:

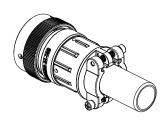
SHELL: ZINC ALLOY, NICKEL PLATED COUPLING RING: ALUMINUM ALLOY, NICKEL PLATED INSERT AND RETAINING RING: THERMOPLASTIC SEAL: SILICONE RUBBER

2. BACKSHELL MATERIAL:

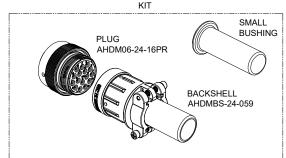
SHELL: ALUMINIUM ALLOY, NICKEL PLATED; LATCH SEGMENT: ALUMINIUM ALLOY, NICKEL PLATED; SCREW AND LOCK WASHER: STAINLESS STEEL; BUSHING: EPDM.

3. SPECIFICATIONS:

- 3.1 OPERATING TEMPERATURE: -55°C TO +125°C.
- 3.2 DIELECTRIC WITHSTANDING VOLTAGE: LESS THAN 2 MILLIAMPS CURRENT LEAKAGE @ 1500 VOLTS AC.
- 3.3 INSULATION RESISTANCE: 1000 MEGOHM MIN @ 25°C.
- 3.4 MOISTURE RESISTANCE: IP67 & IP69K (MATED CONDITION).
- 3.5 MATING CYCLE DURABILITY: 100 CYCLES
- 3.6 RoHS COMPLIANT
- 4. APPLY TO CABLE OD SIZE: Ø11.20-Ø24.08 . CAN BE USED:
- 4.1. WITH LARGE AND SMALL BUSHINGS IN PLACE.
- 4.2. WITH ONLY LARGE BUSHING IN PLACE.
- 4.3. WITH BOTH BUSHINGS REMOVED.
- 5. ALL DIMENSIONS ARE FOR REFERENCE USE ONLY.
- 6. SEE SPECIFIC PLUG DRAWING FOR:
 - 6.1 CONTACT SIZE AND WIRE RANGE.
 - 6.2 RETAINING RING COLOR.
 - 6.3 MATING PART(S).
 - 6.4 CONTACT LAYOUT AND ALL OTHER SPECIFICATIONS.







		AHDM06-2	24-16PR-059 HD36-24-		036-24-16PR-059							
		NUMBER		DESCRIPTION				ITEM				
	QUANTITY		MATERIALS LIST									
	UNLESS OTHERWISE SPECIFIED 1) All dimensions are in metric(mm). 2) Tolerances are as follows: 1 PI, DEC +0.30		SIGNATURES D		DATE	Amphonol						
			DRAWN: J. HEAD		11NOV2020	Amphenol						
	2 PL DEC ±0.15 3 PL DEC ±0.08	Angles ±1°	CHECKED:			Sine Systems - www.amphenol-sine.c					com	
	3) Note reference = MATERIAL SPECIFICATIONS. PROCESS SPECIFICATIONS. NEXT ASSY:		ENGINEER:			44724 Morley Drive Clinton Township, MI 48036						
ŀ			APPROVAL:			Clinton Township, Wi 46036						
			CUSTOMER:			DURAMATE AHDM PLUG, SIZE 24, WD THD,						
			SHOWN HEREON ARE THE PROPERTY OF THE AMPHENOL CORPORATION. NO RIGHTS OF REPRODUCTION ARE IMPLIED. ALL DIMENSIONS ARE SUBJECT TO NORMAI		KIT W/ CABLE CLAMP BACKSHELL							
					B	C-	AHDM	06-24-1	6PR-	-059	A1	
					SCALE: N	ONE			SHEET	1 of	1	

DWG NO: AHDM06-24-16PR-059

KIT,PLUG AND BACKSHELL,SZ 24

9 REV: A1 SH: 1

SH: