**Mounting Option** 

08-#4-40 Unified Threaded Inserts

**Contact Detail** 

540-Wire Wrap .025 Sq.(0.64 Sq.) - Tail LG=.560(14.22) .100 [2.54] Contact Spacing x .300 [7.62] Row Spacing

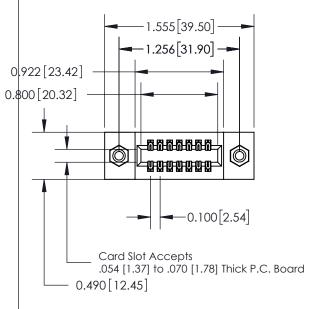
THIS IS A C.A.D. GENERATED DRAWING

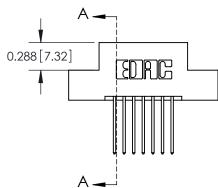
ER.

ISSUE NUMBE

ORIGINAL

0.600[15.24]





See Accompanying Page for: Mounting Options

SECTION A-A

325 Card Edge Connector Part Number: 325-014-540-208		ACAD REFERENCE NO. 325 ENG MASTER			
		DRAWN:	J.LEE	DATE: O	CT. 06/09
		CHECKE	D:	DATE:	
EDAC INC TORONTO, ONTARIO CANADA YOUR CONNECTION TO QUALITY & SERVICE  THESE DRAWINGS AND SPECIFICATIONS ARE THE PROPERTY OF EDAC INC., AND SHALL NOT BE REPRODUCED, OR COPIED OR USED AS THE BASIS FOR THE MANUFACTURE OR SALE OF APPARATUS WITHOUT WRITTEN PERMISSION.		SCALE:	NTS	SHEET	1 OF 2
	DRAWING	NUMBER		ISSUE	
	MANUFACTURE OR SALE OF APPARATUS	(	325 Assembly		1

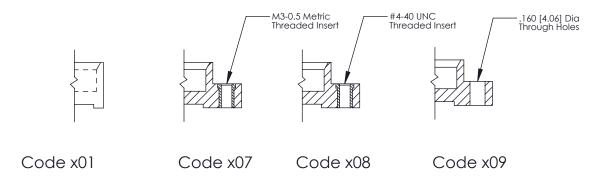
THIS IS A C.A.D. GENERATED DRAWING
DO NOT MAKE MANUAL REVISIONS TO MASTER.



SSUE NUMBER

DRIGINAL

1



325 Card Edge Connector  Mounting Options		ACAD REFERENCE NO. 325 ENG MASTER				
		DRAWN:	J.LEE	DATE: O	CT. 06/09	
	Mourning Ophons		CHECKED:		DATE:	
	EDAC INC TORONTO, ONTARIO CANADA YOUR CONNECTION TO QUALITY & SERVICE  THESE DRAWINGS AND SPECIFICATIONS ARE THE PROPERTY OF EDAC INC., AND SHALL NOT BE REPRODUCED, OR COPIED OR USED AS THE BASIS FOR THE WANUFACTURE OR SALE OF APPARATUS WITHOUT WRITTEN PERMISSION.		SCALE:	NTS	SHEET 2	2 OF 2
		DRAWING	NUMBER		ISSUE	
		CANADA	MANUFACTURE OR SALE OF APPARATUS	3	25 Assembly	