# SIEMENS

## Data sheet

## 3VA5220-0MU36-0AA0



circuit breaker 3VA5 UL frame 250 3-pole, starter protection TM120M, AM, In=200A without overload protection short-circuit protection Ii=3...6 x In cable connection on both sides

Model	
product brand name	SENTRON
product designation	Molded-case circuit breaker
product designation / according to UL file	HFAP
Product version	Starter protection
design of the load switch / according to UL 489 / Heating, Air Conditioning, and Refrigeration circuit breaker (HACR Type)	Yes
design of the load switch / according to UL 489 / High- Intensity-Discharge circuit breaker (HID Type)	No
design of the load switch / according to UL 489 / Switching Duty circuit breaker (SWD Type)	No
design of the overcurrent release	TM120M
protection function of the overcurrent release	1
number of poles	3
General technical data	
rated insulation voltage Ui	800 V
operating voltage / at AC / rated value	690 V
power loss [W] / maximum	34.8 W
Active power loss / for rated value of the current / at AC / in hot operating state / per pole	11.6 W
mechanical service life (switching cycles) / typical	20 000
Electrical endurance (switching cycles) / at AC-1 / at 380/415 V 50/60 Hz	8 000
Electrical endurance (switching cycles) / at AC-1 / at 690 V 50/60 Hz	4 000
electrical endurance (switching cycles) / at 480 V	8 000
electrical endurance (switching cycles) / at 600 V	4 000
Neutral conductors / upgradeable/retrofittable	No
ground-fault monitoring version	without
product function	
<ul> <li>communication function</li> </ul>	No
<ul> <li>phase failure detection</li> </ul>	No
<ul> <li>other measurement function</li> </ul>	No
Net Weight	2.26 kg
Current	
marking / according to UL 489 / 100%-rated breaker	No
operational current	
• at 40 °C	200 A
● at 45 °C	200 A
• at 50 °C	200 A

● at 55 °C	200 A
• at 60 °C	200 A
● at 65 °C	200 A
• at 70 °C	200 A
Switching capacity according to IEC 60947	
breaking capacity maximum short-circuit current (lcu)	
• at 240 V	100 kA
• at 415 V	70 kA
• at 690 V	10 kA
breaking capacity operating short-circuit current (lcs)	
• at 240 V	100 kA
• at 415 V	70 kA
• at 690 V	10 kA
short-circuit current making capacity (lcm)	
• at 240 V	220 kA
• at 415 V	154 kA
• at 690 V	17 kA
design of short-circuit protection	For switching power values in DC networks, see the 3VA molded case circuit breaker device manual; link to be found under Service & Support in the last chapter
Adjustable parameters	
Ground fault protection / tripping switchable / I2t=ON/OFF	No
Mechanical Design	
height [in]	7.28 in
Height	
width [in]	4.13 in
Width	105 mm
depth [in]	3.27 in
depth	83 mm
Connections	
arrangement of electrical connectors / for main current circuit	Front connection
type of electrical connection / for main current circuit	circular conductor terminal on both sides
Type of connectable conductor cross-section, round	1 x (6 AWG - 350 kcmil)
conductor terminal, stranded	
conductor terminal, stranded	
conductor terminal, stranded Auxiliary circuit	No
conductor terminal, stranded Auxiliary circuit product component	No No
conductor terminal, stranded Auxiliary circuit product component • undervoltage release	
conductor terminal, stranded Auxiliary circuit product component • undervoltage release • voltage trigger	No
conductor terminal, stranded Auxiliary circuit product component • undervoltage release • voltage trigger • trip indicator	No No
conductor terminal, stranded Auxiliary circuit product component • undervoltage release • voltage trigger • trip indicator number of CO contacts / for auxiliary contacts	No No
conductor terminal, stranded         Auxiliary circuit         product component         • undervoltage release         • voltage trigger         • trip indicator         number of CO contacts / for auxiliary contacts         Accessories	No No O
conductor terminal, stranded          Auxiliary circuit         product component         • undervoltage release         • voltage trigger         • trip indicator         number of CO contacts / for auxiliary contacts         Accessories         product extension / optional / motor drive	No No O
conductor terminal, stranded Auxiliary circuit product component  • undervoltage release • voltage trigger • trip indicator number of CO contacts / for auxiliary contacts Accessories product extension / optional / motor drive Environmental conditions	No No O Yes
conductor terminal, stranded          Auxiliary circuit         product component         • undervoltage release         • voltage trigger         • trip indicator         number of CO contacts / for auxiliary contacts         Accessories         product extension / optional / motor drive         Environmental conditions         protection class IP / on the front	No No O Yes
conductor terminal, stranded         Auxiliary circuit         product component         • undervoltage release         • voltage trigger         • trip indicator         number of CO contacts / for auxiliary contacts         Accessories         product extension / optional / motor drive         Environmental conditions         protection class IP / on the front         ambient temperature	No No O Yes IP40
conductor terminal, stranded          Auxiliary circuit         product component         • undervoltage release         • voltage trigger         • trip indicator         number of CO contacts / for auxiliary contacts         Accessories         product extension / optional / motor drive         Environmental conditions         protection class IP / on the front         ambient temperature         • during operation / minimum	No No 0 Yes IP40 -25 °C
conductor terminal, stranded          Auxiliary circuit         product component         • undervoltage release         • voltage trigger         • trip indicator         number of CO contacts / for auxiliary contacts         Accessories         product extension / optional / motor drive         Environmental conditions         protection class IP / on the front         ambient temperature         • during operation / maximum	No No 0 Yes IP40 -25 °C 70 °C
conductor terminal, stranded          Auxiliary circuit         product component         • undervoltage release         • voltage trigger         • trip indicator         number of CO contacts / for auxiliary contacts         Accessories         product extension / optional / motor drive         Environmental conditions         protection class IP / on the front         ambient temperature         • during operation / maximum         • during storage / minimum	No No 0 Yes IP40 -25 °C 70 °C -40 °C
conductor terminal, stranded          Auxiliary circuit         product component         • undervoltage release         • voltage trigger         • trip indicator         number of CO contacts / for auxiliary contacts         Accessories         product extension / optional / motor drive         Environmental conditions         protection class IP / on the front         ambient temperature         • during operation / minimum         • during storage / minimum         • during storage / maximum	No No 0 Yes IP40 -25 °C 70 °C -40 °C
conductor terminal, stranded         Auxiliary circuit         product component         • undervoltage release         • voltage trigger         • trip indicator         number of CO contacts / for auxiliary contacts         Accessories         product extension / optional / motor drive         Environmental conditions         protection class IP / on the front         ambient temperature         • during operation / minimum         • during storage / minimum         • during storage / maximum         • during storage / maximum	No No 0 Yes IP40 -25 °C 70 °C -40 °C 80 °C
conductor terminal, stranded         Auxiliary circuit         product component         • undervoltage release         • voltage trigger         • trip indicator         number of CO contacts / for auxiliary contacts         Accessories         product extension / optional / motor drive         Environmental conditions         protection class IP / on the front         ambient temperature         • during operation / minimum         • during storage / minimum         • during storage / maximum         Certificates         reference code / according to IEC 81346-2         certificate of suitability / as approval for NAVAL (no	No No 0 Yes IP40 -25 °C 70 °C -40 °C 80 °C
conductor terminal, stranded          Auxiliary circuit         product component         • undervoltage release         • voltage trigger         • trip indicator         number of CO contacts / for auxiliary contacts         Accessories         product extension / optional / motor drive         Environmental conditions         protection class IP / on the front         ambient temperature         • during operation / minimum         • during storage / minimum         • during storage / maximum         Certificates         reference code / according to IEC 81346-2         certificate of suitability / as approval for NAVAL (no combat vessels) / supplement SB	No       No         No       0         Yes       -25 °C         70 °C       -40 °C         80 °C       -25 °C         Yes       -25 °C         Performed from the second from
conductor terminal, stranded          Auxiliary circuit         product component         • undervoltage release         • voltage trigger         • trip indicator         number of CO contacts / for auxiliary contacts         Accessories         product extension / optional / motor drive         Environmental conditions         protection class IP / on the front         ambient temperature         • during operation / minimum         • during storage / minimum         • during storage / maximum         Certificates         reference code / according to IEC 81346-2         certificate of suitability / as approval for NAVAL (no combat vessels) / supplement SB	No No 0 Yes IP40 -25 °C 70 °C -40 °C 80 °C

Subject to change without notice © Copyright Siemens

#### Marine / Shipping



**Miscellaneous** 

other

### Further information

Information- and Downloadcenter (Catalogs, Brochures,...)

http://www.siemens.com/lowvoltage/catalogs

Industry Mall (Online ordering system)

https://mall.industry.siemens.com/mall/en/en/Catalog/product?mlfb=3VA5220-0MU36-0AA0

Service&Support (Manuals, Certificates, Characteristics, FAQs,...)

https://support.industry.siemens.com/cs/ww/en/ps/3VA5220-0MU36-0AA0

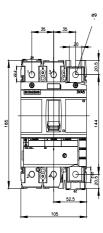
Image database (product images, 2D dimension drawings, 3D models, device circuit diagrams, ...) http://www.automation.siemens.com/bilddb/cax\_en.aspx?mlfb=3VA5220-0MU36-0AA0

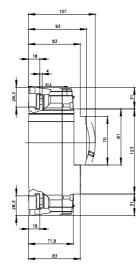
CAx-Online-Generator

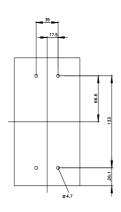
http://www.siemens.com/cax

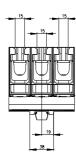
**Tender specifications** 

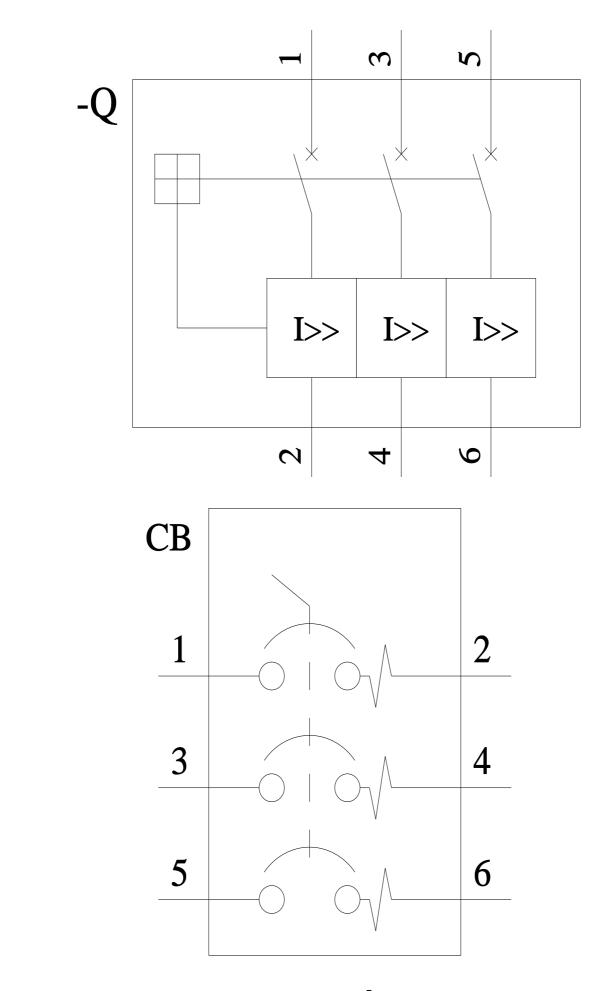
http://www.siemens.com/specifications











last modified:

7/15/2022 🖸

Subject to change without notice © Copyright Siemens