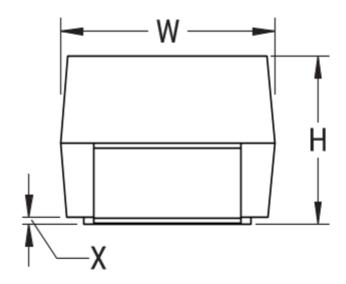
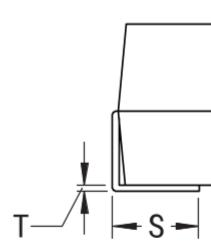
T491B336M004AT

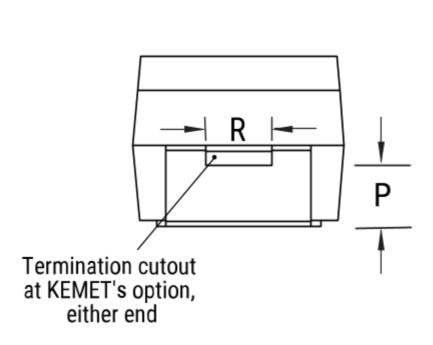
T491, Tantalum, MnO2 Tantalum, 33 uF, 20%, 4 VDC, SMD, MnO2, Molded, 2.5 Ohms, 3528, Height Max = 2.1mm

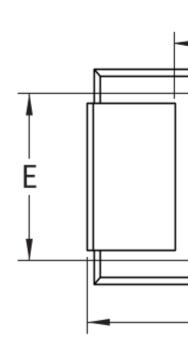
CATHODE (-) END VIEW





ANODE (+) END VIEW





Click here for the 3D model.

Dimensions

Footprint 3528

S 0.8mm +0.1/-0.3mm F 2.2mm +/-0.1mm

A 1.9mm MIN

B 0.4mm + /-0.15mm

E 2.2mm REF
G 1.8mm REF
P 0.5mm REF
R 1mm REF

X = 0.1mm + /-0.1mm

Packaging Specifications

Packaging T&R, 178mm

Packaging Quantity 2000

General Information

Series T491

Dielectric MnO2 Tantalum

Style SMD Chip

Description SMD, MnO2, Molded

RoHS Yes
Termination Tin
AEC-Q200 No

Component Weight 107.45 mg Shelf Life 156 Weeks

MSL 1

Specifications

Capacitance 33 uF

Capacitance

Tolerance 20%

Voltage DC 4 VDC (85C), 2.68 VDC (125C)

Temperature Range -55/+125°C

Rated Temperature 85°C

Dissipation Factor 6% 120Hz 25C

Failure Rate N/A

Resistance 2.5 Ohms (100kHz 25C)

Ripple Current 184 mA (rms, 100kHz 25C), 165.6 mA (rms, 85C), 73.6 mA (rms, 125C)

125C)

Leakage Current 1.3 uA (5min 25°C)

Statements of suitability for certain applications are based on our knowledge of typical operating conditions for such applications, but are not intended to constitute - and we specifically disclaim - any warranty

concerning suitability for a specific customer application or use. This Information is intended for use only by customers who have the requisite experience and capability to determine the correct products for their application. Any technical advice inferred from this Information or otherwise provided by us with reference to the use of our products is given gratis, and we assume no obligation or liability for the advice given or results obtained.

Generated 5/18/2023 - 57b3c09f-9cb4-487f-9666-f787ac69b075 © 2006 - 2023 KEMET Generated 5/18/2023 - 57b3c09f-9cb4-487f-9666-f787ac69b075 © 2006 - 2023 KEMET