Mounting Option
In-Line Card Guides

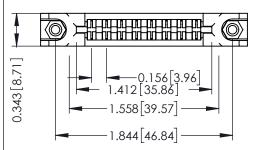
Contact Detail

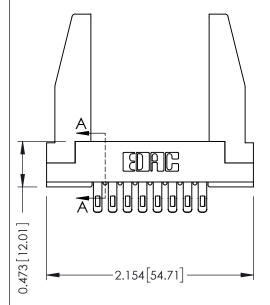
Extender Board Bend (Code 500 Contacts)
.156 [3.96] Contact Spacing x .200 [5.08] Row Spacing

THIS IS A C.A.D. GENERATED DRAWING DO NOT MAKE MANUAL REVISIONS TO MAS

ISSUE NUMBER

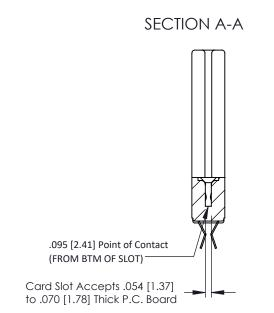
ORIGINAL





See Accompanying Pages for:

- Contact Bend Details
- Mounting Options



ACAD REFERENCE NO.

307 ENG MASTER

307 / 357 Card Edge Connector Part Number: 357-016-555-278						
EDNG	EDAC INC TORONTO, ONTARIO CANADA	THESE DRAWINGS AND S ARE THE PROPERTY OF SHALL NOT BE REPRODU OR USED AS THE BASIS MANUFACTURE OR SALE				
YOUR CONNECTION TO	QUALITY & SERVICE	WITHOUT WRITTEN PERMI				

-278		DRAWN:	J.LEE	DATE: AU	IG. 11/
		CHECKE):	DATE:	
THESE DRAWINGS AND SPECIFICATIONS ARE THE PROPERTY OF EDAC INC.,AND SHALL NOT BE REPRODUCED,OR COPIED OR USED AS THE BASIS FOR THE	SCALE:	NTS	SHEET	1 OF	
	DRAWING	NUMBER		ISSU	
СЕ	MANUFACTURE OR SALE OF APPARATUS WITHOUT WRITTEN PERMISSION.	307 Assembly		1	



