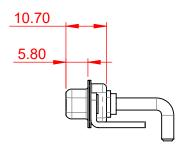


| TOLERANCE UNLESS OTHERWISE SPECIFIED | | | | |
|--|-------|--|--|--|
| .X | ±0.25 | | | |
| .XX | ±0.13 | | | |
| .XXX | ±0.05 | | | |

THIS IS A C.A.D. GENERATED DRAWING DO NOT MAKE MANUAL REVISIONS TO MASTER.



ISSUE NUMBER ORIGINAL



NOTES:

MATERIAL:

HOUSING: THERMOPLASTIC POLYESTER, UL94V-0

SHELL: STEEL, TIN PLATED

CONTACT: COPPER ALLOY, GOLD FLASH PLATED

OPERATING TEMPERATURE: -55°C ~ 125°C

POWER/CO-AX CONTACT RATING: 30A (CURRENT)

(IF PRESENT)

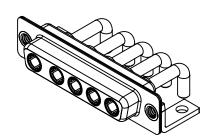
SIGNAL CONTACT CURRENT RATING: 5A PER CONTACT

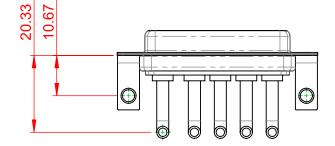
SIGNAL CONTACT RESISTANCE: $10m\Omega$ MAX.

INSULATOR RESISTANCE: 5000MΩ min.

DIELECTRIC

WITHSTANDING VOLTAGE: 1000V AC rms





COMBINATION D-SUB



EDAC INC TORONTO, ONTARIO CANADA

THESE DRAWINGS AND SPECIFICATIONS ARE THE PROPERTY OF EDAC INC..AND SHALL NOT BE REPRODUCED, OR COPIED OR USED AS THE BASIS FOR THE MANUFACTURE OR SALE OF APPARATUS WITHOUT WRITTEN PERMISSION.

| SW REFERENCE NO.: 630 C | COMBO ASSEMBLY | | | | |
|--------------------------|--------------------|--|--|--|--|
| DRAWN: C.B | DATE: JAN. 01/2019 | | | | |
| CHECKED: | DATE: | | | | |
| SCALE: (IN C.A.D. 1:1) | SHEET 1 OF 2 | | | | |
| DRAWING NUMBER: 630-5W5- | 250-3TC ISSUE | | | | |

630-5W5-250-3TC

PART NUMBER:



THIS SERIES FULLY CONFORMS TO THE EUROPEAN UNION DIRECTIVES 2011/65/EU FOR RoHS COMPLIANCY.

TOLERANCE UNLESS OTHERWISE SPECIFIED

.X ±0.25 .XX ±0.13 .XXX ±0.05

THIS IS A C.A.D. GENERATED DRAWING DO NOT MAKE MANUAL REVISIONS TO MASTER.



ISSUE NUMBER (1) **ORIGINAL**

00 2W2

2WK2

o€:

5W1

00000 3W3

0000) 3WK3

0...0 7W2

...0...

11W1

00000 5W5

9W4

000::::0

13W3

0......

..... 21W1

17W2



000:::::000

17W5



000:::::0 25W3



00*******00

21W4











43W2

47W1

COMBINATION D-SUB

YOUR CONNECTION TO QUALITY & SERVICE

EDAC INC TORONTO, ONTARIO CANADA

THESE DRAWINGS AND SPECIFICATIONS ARE THE PROPERTY OF EDAC INC..AND SHALL NOT BE REPRODUCED,OR COPIED OR USED AS THE BASIS FOR THE MANUFACTURE OR SALE OF APPARATUS WITHOUT WRITTEN PERMISSION.

| | SW REFERENCE NO.: 630 COMBO ASSEMBLY | | | | | | |
|---|--------------------------------------|--|---------|------|-------|------|---|
| | DRAWN: C.B | | DATE: | JAN. | 01/20 | 19 | |
| | CHECKED: | | DATE: | | | | |
| | SCALE: N.T.S | | SHEET | 2 | OF | 2 | |
| ' | DRAWING NUMBER: 630-5W5-250-3T | | 250-3TC | ; | | ISSU | E |

630-5W5-250-3TC

PART NUMBER:

COMPLIANT