

# **HiTemp ET Series ET4,7,F1,2323**

Thermoelectric Modules



The HiTemp ET Series of Thermoelectric Modules (TEMs) are designed to operate in high temperature environments.

This product line is available in multiple configurations and is ideal for applications that operate in temperatures above 80°C. Assembled with Bismuth Telluride semiconductor material, thermally conductive Aluminum Oxide ceramics and high temp solder construction, the ET Series is designed for higher current and larger heat-pumping applications.

## **FEATURES**

- High-temperature operation
- Reliable solid state
- No sound or vibration
- Environmentally-friendly
- RoHS-compliant

## **APPLICATIONS**

- Automotive cooling
- Telecom cooling
- Outdoor environments
- Medical heating/cooling

| TECHNICAL SPECIFICATIONS  |      |      |  |  |  |
|---------------------------|------|------|--|--|--|
| Hot Side Temperature (°C) | 85   | 110  |  |  |  |
| Qmax (W)                  | 22.8 | 23.4 |  |  |  |
| Delta Tmax (°C)           | 87   | 94   |  |  |  |
| Imax (Amps)               | 3.9  | 3.9  |  |  |  |
| Vmax (Volts)              | 10.4 | 11.3 |  |  |  |
| Module Resistance (Ohms)  | 2.47 | 2.73 |  |  |  |

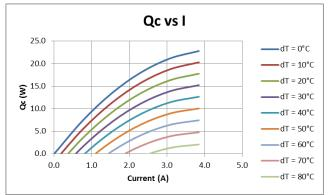
| SUFFIX | THICKNESS<br>(PRIOR TO THINNING) | FLATNESS & PARALLELISM | HOT FACE | COLD FACE | LEAD LENGTH |
|--------|----------------------------------|------------------------|----------|-----------|-------------|
| TA     | 0.126" ±0.010"                   | 0.001"/0.001"          | Lapped   | Lapped    | 4.5"        |
| ТВ     | 0.126" ±0.0005"                  | 0.0005"/0.0005"        | Lapped   | Lapped    | 4.5"        |

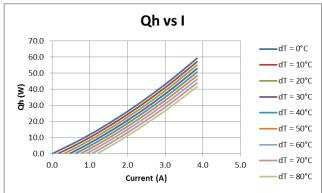
## **SEALING OPTIONS**

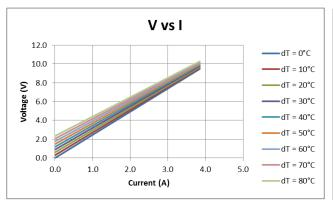
| SUFFIX | SEALANT | COLOR | TEMPERATURE RANGE | DESCRIPTION                                  |
|--------|---------|-------|-------------------|--|
| RT     | RTV     | Clear | -60 to +204 °C    | Non-corrosive, silicone adhesive             |
| EP     | Ероху   | Black | -55 to +150 °C    | Low density syntactic foam epoxy encapsulant |

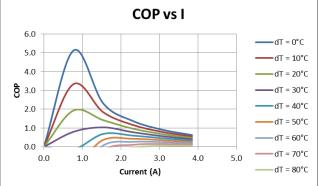


## PERFORMANCE CURVES AT Th = 85° C

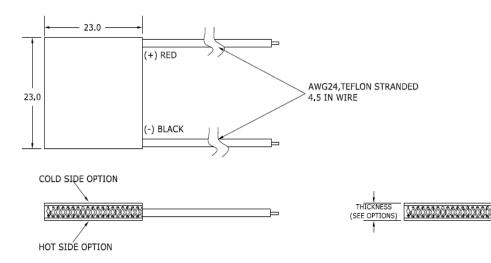








## MECHANICAL DRAWING



#### NOTES:

- Maximum Operating Temperature: 150°C
- Do not exceed Imax or Vmax when operating module
- Reference assembly guidelines for recommended installation

Ceramic Material: Alumina(Al2O3) Solder Construction: 232°C SbSn

#### ✓RoHS

Americas: +1.919.597.7300 Europe: +46.31.420530 Asia: +86.755.2714.1166 ets.sales@lairdtech.com www.lairdtech.com Laird warrants to the original end user customer of its products that its products are free from defects in material and workmanship. Subject to conditions and limitations Laird will, at its option, either repair or replace any part of its products that prove defective because of improper workmanship or materials. This limited warranty is in force for the useful lifetime of the original end product into which the Laird product is installed. Useful lifetime of the original end product may vary but is not to exceed five (5) years from the original date of the end product purchase.



Any information furnished by Laird Inc. and its agents is believed to be accurate and reliable. All specifications are subject to change without notice. Responsibility for the use and application of Laird materials rests with the end user, since Laird and its agents cannot be aware of all potential uses. Laird makes no warranties as to the fitness, merchantability or suitability or suitability of suitability

© Copyright 2018 Laird Inc. All Rights Reserved. Laird, Laird Technologies, the Laird Logo, and other marks are trademarks or registered trademarks of Laird Inc. or an affiliate company thereof. Other product or service names may be the property of third parties. Nothing herein provides a license under any Laird or any third party intellectual property rights