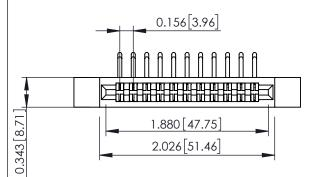
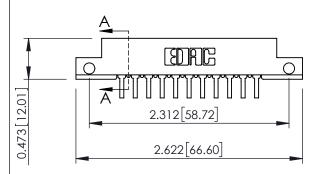
Mounting Option Contact Detail

.128 (3.25) Dia. Side Mounting Holes 90 Degree Bend (Code 422 and 440 Contacts)
.156 [3.96] Contact Spacing x .200 [5.08] Row Spacing





See Accompanying Pages for:

- Contact Bend Details
- Mounting Options

THIS IS A C.A.D. GENERATED DRAWING



1330E NUMBER

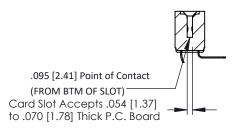
ORIGINAL

SECTION A-A

307 ENG MASTER

DATE: AUG. 11/09

SHEET 1 OF 3



307 / 357 Card Edge Connector Part Number: 357-022-459-212			ACAD REFERENCE N	
			DRAWN:	J.LEE
			CHECKED:	
EDPF COURT CONNECTION TO	EDAC INC	THESE DRAWINGS AND SPECIFICATIONS ARE THE PROPERTY OF EDAC INC.,AND SHALL NOT BE REPRODUCED,OR COPIED OR USED AS THE BASIS FOR THE MANUFACTURE OR SALE OF APPARATUS MITHOUTI WRITTEN DEPMISSION	SCALE:	NTS
	TORONTO, ONTARIO		DRAWING	NUMBER
			3	07 Assembly



