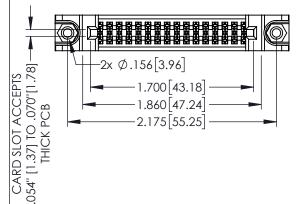
<u>Contact Dimensions:</u>
525-P.C. Tail .018 Sq.(0.46 Sq.) - Tail LG=.150(3.81)
.100 (2.54) Contact Spacing x .200 (5.08) Row Spacing

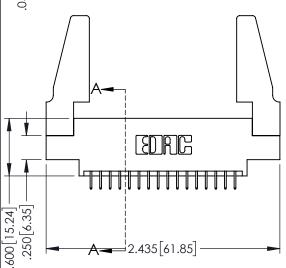
.160[4.06] POINT OF CONTACT CARD SLOT

.330[8.38]

SECTION A-A

1





345/395 SERIES CARD EDGE CONNECTOR
PART NUMBER: 395-032-525-888

YOUR CONNECTION TO QUALITY & SERVICE

	ACAD REFERENCE NO. 345-E		NG-MASTER	
	DRAWN: R.STA.MONICA	DATE:MA	Y.16/2017	
	CHECKED:	DATE:		
CIFICATIONS	SCALE: 1:1	SHEET '	OF 2	
AC INC.,AND ED,OR COPIED OR THE	DRAWING NUMBER		ISSUE	
APPARATUS	345-ENG-MASTER		1	

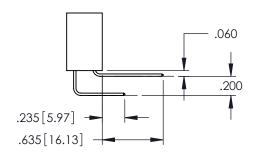
R

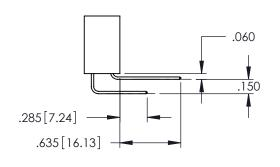
INSULATOR MATERIAL: THERMOPLASTIC PBT BLACK, UL 94V-0 CONTACT MATERIAL; COPPER TIN ALLOY

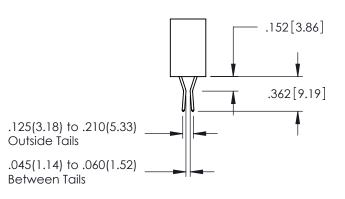
CONTACT PLATING: GOLD ON THE MATING AREA, TIN PLATING ON THE CONTACT TAILS, NICKEL UNDERPLATE



.107 [2.72] .082 [2.08] .157 [4] .232 [5.89] .125(3.18) to .210(5.33) .125(3.18) to .210(5.33) Outside Tails Outside Tails .045(1.14) to .060(1.52) .045(1.14) to .060(1.52) Between Tails Between Tails **Contact Code 555 Contact Code 556**







Contact Code 558

Contact Code 559

Contact Code 560

INSULATOR MATERIAL: THERMOPLASTIC POLYESTER, UL 94V-0 DAP MATERIAL AVAILABLE UPON REQUEST

CONTACT MATERIAL; COPPER ALLOY

CONTACT PLATING: GOLD ON THE MATING AREA, TIN PLATING ON THE CONTACT TAILS, NICKEL UNDERPLATE

345/395 SERIES CARD EDGE CONNECTOR CONTACT CODE 555,556,558,559,560 DIMENSIONS

YOUR CONNECTION TO QUALITY & SERVICE

	ACAD REFERENCE NO. 345-ENG-MASTER				
	DRAWN: R.STA.MONICA	DATE:MAY.16/2017			
	CHECKED:	DATE:			
	SCALE: 1:1	SHEET 2 OF 2			
D	DRAWING NUMBER	ISSUE			

345-ENG-MASTER