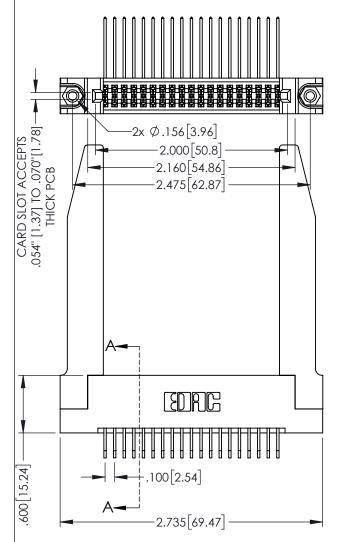
Contact Dimensions: 558-90 Degree Bend (Code 541 Contacts) See Sheet 2 for Contact Code 555, 556, 558, 559, 560 Dimensions





PART NUMBER: 345-038-558-278

YOUR CONNECTION TO QUALITY & SERVICE

345/395 SERIES CARD EDGE CONNECTOR

	OTTEOTILE.		D711 E.	
	SCALE:	1:1	SHEET 1	OF 2
ΞD	DRAWING	NUMBER		ISSUE
3	34	5-ENG-MASTER		1

DRAWN: R.STA.MONICA

INSULATOR MATERIAL: THERMOPLASTIC PBT BLACK, UL 94V-0

CONTACT MATERIAL; COPPER TIN ALLOY

CONTACT PLATING: GOLD ON THE MATING AREA, TIN PLATING ON THE CONTACT TAILS, NICKEL UNDERPLATE

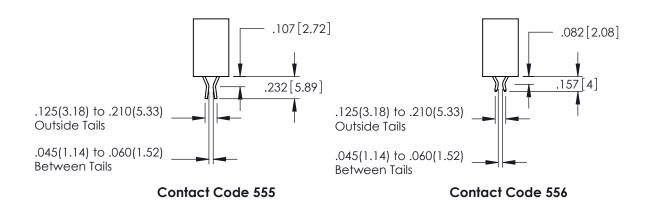
160 [4.06] POINT OF CONTACT 330[8.38] CARD SLOT 200 [5.08]

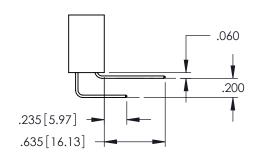
SECTION A-A

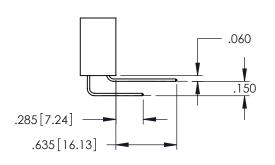
345-ENG-MASTER

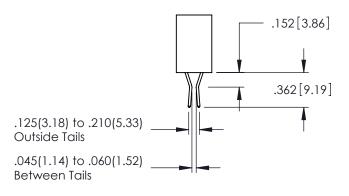
DATE:MAY.16/2017











Contact Code 558

Contact Code 559

Contact Code 560

INSULATOR MATERIAL: THERMOPLASTIC POLYESTER, UL 94V-0

DAP MATERIAL AVAILABLE UPON REQUEST

CONTACT MATERIAL; COPPER ALLOY CONTACT PLATING: GOLD ON THE MATING AREA, TIN PLATING ON THE CONTACT TAILS, NICKEL UNDERPLATE

345/395 SERIES CARD EDGE CONNECTOR CONTACT CODE 555,556,558,559,560 DIMENSIONS

YOUR CONNECTION TO QUALITY & SERVICE

	ACAD REFERENCE NO. 345-ENG-MASTER				
	DRAWN: R.STA.MONICA	DATE:MAY.16/2017			
	CHECKED:	DATE:			
	SCALE: 1:1	SHEET 2 OF 2			
D	DRAWING NUMBER	ISSUE			

345-ENG-MASTER