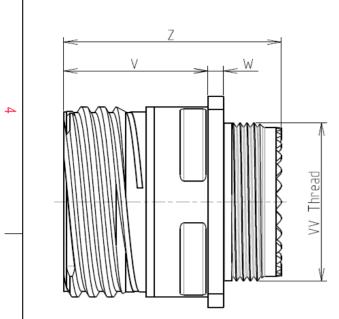
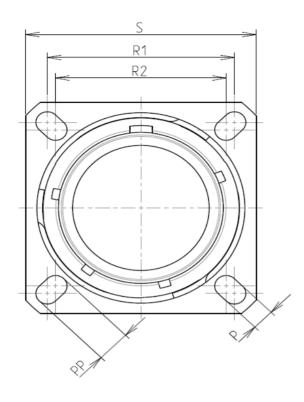
_				
Ŧ	Q	П	m	C C







LAYOUT SHOWN AS

Keying Shown as example

CHARACTERISTICS

ယ

 \sim

-Mass

BASIC SERIES:

SHELL SIZE : 25

SHELL TYPE : Square Flange Receptacle

PLATING : K = Passivated

Н

CONTACT TYPE : Standard Crimp Contact

-Standard : Based on MIL-DTL-38999 Series III

1	-Shell Material	: Stainless Steel		
	-Shell Plating	: Passivated		
	-Insulator	: Thermoplastic		
	-Contacts	: Copper Alloy		
	-Seals & Grommet	: Silicon Elastomer		
	-Contact Plating	: Gold over copper Alloy 0.8µm minimum		
	-Durability	: 500 Mating cycles		
	-Delivered with Souriau contacts and Accessories			
	-Temperature Range	: -65°C to +200°C		
	-Salt Spray	: 500 hours		

: 102.18 g ± 10%

8D 0

G

25

Κ

37

Ν

А

F

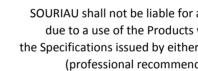
Connector dimension				
Dim	Nominal			
Р	3.91±0.2			
РР	6.15±0.2			
R1	38.1			
R2	34.93			
S	46±0.3			
V	20.07+0/-1.25			
W	2.1/3.2			
Z	31.5 Max			
VV THREAD	M37x1-6g			

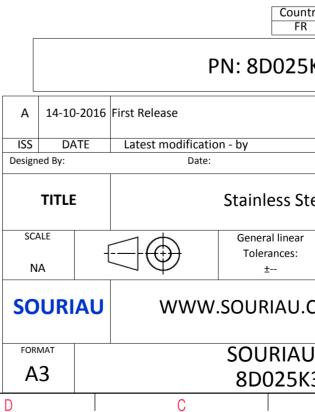
ORIENTATION : N

CONTACT TYPE : PIN(500 Matings)

Е

CONTACT LAYOUT : 25-37





	Φ		A		
	R				4
AS EXAN	APLE				3
which er of the idation untry FR	does not co e Parties or b , technical no	oy a third par	ty		2
		CUSTOME	R DRAWING	MOD N°	
Steel Receptacle 8D series					
ar	NPRDS / PROJECT 859				
J.COM This document is the property of SOURIAU it must not be reproduced or communicated without permission					1
	RG N° AN-C			SHEET	
1/2/	B		A		J
	-	•			

	工	۵	г	m		0	
		Contact Layout				Ра	nel Cutout
4	X R OP OP OZ	$\begin{array}{c} & & & & \\ & & & & \\ & & & & \\ & & & & $			<u>ح</u> –	SQUARE FLANGE RECEPTACLE (TYPE 0) REAR MOUNTING	Ē
	B +.185 (4.70) - C +.333 (8.46) - D +.441 (11.20) - E +.500 (12.70) - F +.500 (12.70) G +.441 (11.20)	Contacts (Insert arrangement 25-37) n Contact position ID Location Y-axis (mm) Y-axis (mm) Y-axis (mm) +472 (11.99) W +242 (6.15) +236 (5.99) +472 (11.99) X +326 (8.28) +086 (2.18) +382 (9.70) Y +326 (8.28) +086 (2.18) >086 (2.18) a +086 (2.18) -320 (8.13) -086 (2.18) b -086 (2.18) -320 (8.13) -249 (6.32) C -242 (6.15) -236 (5.99) -249 (6.32) C -242 (6.15) -236 (5.90) -326 (8.20) 0 -326 (8.28) -086 (2.18)			¥	ØA	<u>T</u>
ى س	J +186 (4.72) K +000 (.00) L -186 (4.72) M -333 (8.46) N -441 (11.20) P -500 (12.70) R -500 (12.70) S -441 (11.20) T -333 (8.46) U -186 (4.72)	-472 (11.99) e -326 (8.28) +.086 (2.18) -472 (11.99) f -242 (6.15) +.236 (5.99) -472 (11.99) g -066 (2.18) +.320 (8.13) -382 (9.70) h +.000 (0.0) +.172 (4.37) -249 (6.32) k +.154 (3.91) +.086 (2.18) -086 (2.18) m +.154 (3.91) 086 (2.18) -249 (6.32) p 154 (3.91) 086 (2.18) -249 (6.32) p 154 (3.91) 086 (2.18) -249 (6.32) p 154 (3.91) 086 (2.18) +382 (9.70) q 154 (3.91) 086 (2.18) +472 (11.99) r +.000 (.00) +.000 (.00) +.320 (8.13)				Dim ØA ØAA R1 ØT	
	25 -37 31	7 16 II All					
						SOURIAU shall not be lial due to a use of the Pro the Specifications issued by (professional reco	oducts whi / either of
N							Country FR
						PN: 80	D025K
					A 14-10-20 ISS DATE Designed By:	16 First Release Latest modification - by Date:	
					TITLE	Stainl	ess Ste
_					SCALE NA	-[al linear rances: ±
					SOURIA	U WWW.SOUR	RIAU.CO
					FORMAT A3		RIAU 025K3
	Н	G	F	E	D	С	

