
Order Number 203702-3700







FEATURES

- Quick punch removal with the push of a button for fast and easy tooling change
- Applicator designed to industry-standard mounting and 135.80mm (5.346") shut height
- Quick setup time; plus, the crimp height, track and feed adjustments can be set without removing the applicator from the press
- Fine adjustment allows users to achieve target with little effort by adjusting in increments of 0.015mm (.0006") for conductor crimp height and 0.063mm (.0025") for insulation height
- Independent adjustment rings allow users to quickly adjust the conductor or insulation crimp height without affecting each other
- This tool is IPC/WHMA-A-620 Class 2 Compliant
- Directly adapts to most automatic wire processing machines

SCOPE

Products: Micro-Fit Plus, 20-24 AWG Wire.

Terminal Series No.	Terminal Order No.	Wire Size	Insulation Diameter				Strip Length	
		AWG	IPC/WHMA-A-620 (1)		Terminal (2)		mm	In.
			mm	In.	mm	In.	mm	III.
206460	206460-0021 206460-0022* 206460-0023*	20-24	1.31-1.85	.052073	0.90-1.85	.035073	2.54-2.92	.100115
215953	215953-0021 215953-0022* 215953-0023*	20-24	1.31-1.85	.052073	0.90-1.85	.035073	2.54-2.92	.100115

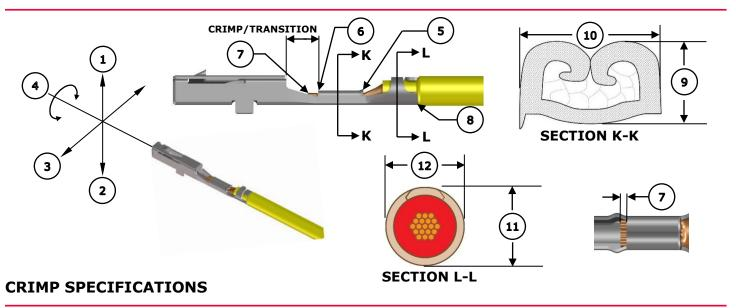
⁽¹⁾ To achieve optimum IPC/WHMA-A-620 insulation crimps, use this insulation OD range.

Doc. No: 2037023700 Release Date: 04-27-21 UNCONTROLLED COPY Page 1 of 6

⁽²⁾ Overall insulation OD specification for terminal.

^{*}Terminal oiler 63801-7240 recommended when crimping gold-plated terminals.

DEFINITION OF TERMS



Feature	Requirement						
1. Bend Up	3° Max						
2. Bend Down	3° Max						
3. Twist	4º Max						
4. Roll	8° Max						
5. Bell Mouth Rear	0.05-0.35mm (.002014")						
6. Bell Mouth Front	Not Applicable						
7. Conductor Brush	0.80mm (.031")						
8. Cut-Off Tab	0.20mm (.008") Max						
	Terminal Order No.	Wire Size	9. Crimp	Height	10. Crimp Width (Ref)		
Conductor Crimp	206460 215953	20 AWG	0.91-0.99mm	.036039 In.	1.40-1.50mm	.055059 In.	
Conductor Crimp		22 AWG	0.84-0.91mm	.033036 In.	1.40-1.50mm	.055059 In.	
		24 AWG	0.79-0.84mm	.031033 In.	1.40-1.50mm	.055059 In.	
	Terminal Order No.	Wire Size	11. Crimp Height (Ref)		12. Crimp Width (Ref)		
Insulation Crimp	206460 215953	20 AWG	2.30mm	.090 In.	1.80-2.05mm	.071081 In.	
Trisulation Crimp		22 AWG	2.30mm	.090 In.	1.80-2.05mm	.071081 In.	
		24 AWG	2.30mm	.090 In.	1.80-2.05mm	.071081 In.	
	Terminal Order No.	Wire Size	ize Minimum Pull Force				
Pull Force	206460	20 AWG	71.1 N	16.0 lb.	To be measured with no influence from the insulatio crimp.		
Full Folce	215953	22 AWG	44.4 N	10.0 lb.			
	213933	24 AWG	28.5 N	6.4 lb.			

Tool Qualification Notes

- 1. Pull force should be measured with no influence from the insulation crimp.
- 2. The above specifications are guidelines to an optimum crimp.
- 3. Terminal Oiler (63801-7240) will improve tooling life and minimize crimp extrusions. See 63800-4900 FineAdjust manual.

Doc. No: 2037023700 Release Date: 04-27-21 **UNCONTROLLED COPY** Page 2 of 6

NOTES

General Notes

- 1. Molex recommends that an extra perishable tooling kit be maintained at your facility.
- 2. Verify tooling alignment by manually cycling the press and applicator before crimping under power. Check that all screws are tight.
- 3. Slugs, terminals, dirt and oil should be kept clear of the work area.
- 4. Wear safety glasses at all times.
- 5. For recommended maintenance, refer to the FineAdjust manual.

WARNINGS

CAUTION: This applicator must be installed in a press with a standard shut height of 135.80mm (5.346"). Tooling damage could result at a lower setting.

CAUTION: To prevent injury, never operate this applicator without the guards supplied with the press or wire-processing machine in place. Reference the press or wire processing manufacturer's instruction manual.

CAUTION: Molex tooling crimp specifications are valid only when used with Molex terminals and tooling manufactured by Molex and sold by Molex or authorized distributors ("Molex Tooling"). When using tooling other than Molex Tooling with Molex-specific connector systems listed in our ATS documents, the Molex Tooling qualification does not apply, and the responsibility for full qualification of the connector system is that of the customer. Molex accepts no liability for connector performance or tooling support where tooling other than Molex Tooling is used or where Molex Tooling is modified.

Doc. No: 2037023700 Release Date: 04-27-21 **UNCONTROLLED COPY** Page 3 of 6

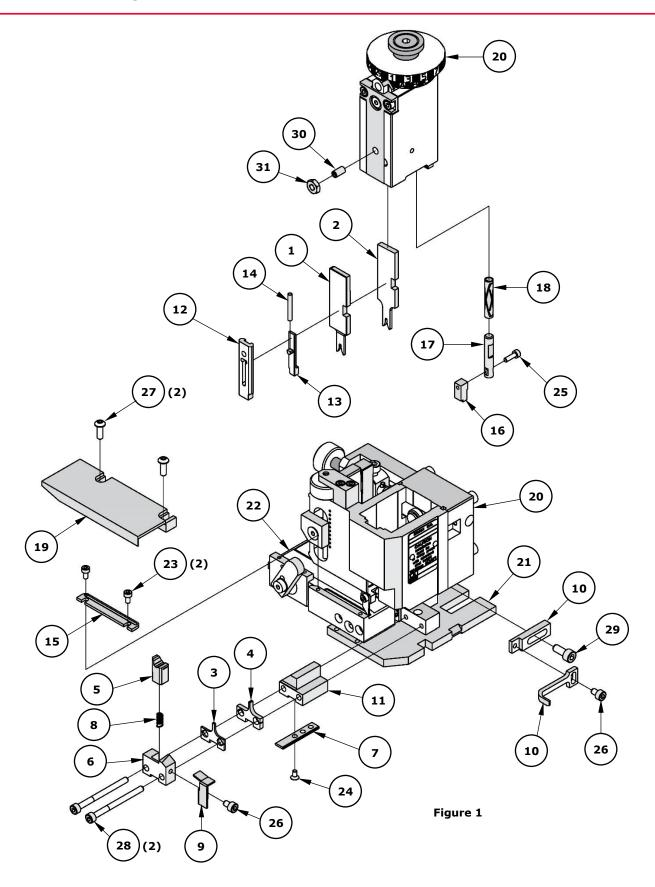
PARTS LIST

FineAdjust Applicator 203702-3700								
Item	Order No.	Engineering No.	Description	Quantity				
Perishable Tooling								
	203702-3770	203702-3770	Tool Kit (All "Y" Items)	Ref				
1	63446-1902	63446-1902	Insulation Punch	1 Y				
2	63444-1421	63444-1421	Conductor Punch	1 Y				
3	63445-1905	63445-1905	Insulation Anvil	1 Y				
4	63445-1451	63445-1451	Conductor Anvil	1 Y				
5	63443-0005	63443-0005	Cut-Off Plunger	1 Y				
6	63443-0012	63443-0012	Front Plunger Retainer	1 Y				
		Non-Perishabl	e Components					
7	63443-0024	63443-0024	Key	1				
8	01124-1067	4996-4	Cut-Off Plunger Spring	1				
9	63443-0009	63443-0009	Front Scrap Chute	1				
10	63443-0090	63443-0090	Wire Stop Assembly	1				
11	200213-7552	200213-7552	Anvil Mount	1				
12	63443-2806	63443-2806	Front Plunger Striker	1				
13	63443-2905	63443-2905	Wire Hold Down Plunger	1				
14	63600-0021	63600-0021	Wire Hold Down Spring	1				
15	01118-4083	60707-8	Terminal Guide	1				
16	63443-7137	63443-7137	Nose Hold Down	1				
17	63443-0093	63443-0093	Nose Hold Down Shank	1				
18	01117-0022	1736-21	Hold Down Spring	1				
19	63443-6113	63443-6113	Rear Track Cover	1				
	Frame							
20	63800-4901	63800-4901	Тор	1				
21	63801-3281	63801-3281	Base	1				
22	63801-4650	63801-4650	Track	1				
	Hardware							
23	_	_	M3 x 6 SHCS	2*				
24	_	_	M3 x 6 FHCS	1*				
25	_	_	M3 x 10 SHCS	1*				
26	_	_	M4 x 6 SHCS	2*				
27	_	_	M4 x 12 BHCS	2*				
28	_	_	M4 x 50 SHCS	2*				
29	_	_	M5 x 12 SHCS	1*				
30	_	_	#10-32 x 3/8" Flat Point SSS	1*				
31	_	_	#10-32 Hex Jam Nut	1*				

^{*}Fastener parts can be purchased through most industrial suppliers by using the description in the table above.

Doc. No: 2037023700 Release Date: 04-27-21 **UNCONTROLLED COPY** Page 4 of 6 Revision: A Revision Date: 04-27-21

ASSEMBLY DRAWING



Doc. No: 2037023700 Release Date: 04-27-21 **UNCONTROLLED COPY** Page 5 of 6 Revision: A Revision Date: 04-27-21

FineAdjust Applicator for Micro-Fit Plus Terminals

Application Tooling Support

Phone: (402) 458-TOOL (8665)
E-Mail: applicationtooling@molex.com
Website: www.molex.com/applicationtooling

Molex is a registered trademark of Molex, LLC in the United States of America and may be registered in other countries; all other trademarks listed herein belong to their respective owners.

Doc. No: 2037023700 Release Date: 04-27-21 UNCONTROLLED COPY Page 6 of 6