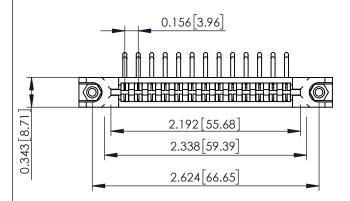
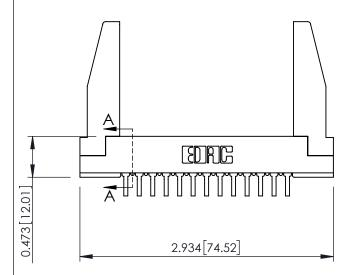
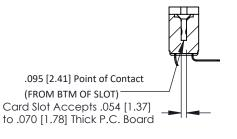
**Mounting Option** In-Line Card Guides **Contact Detail** 

90 Degree Bend (Code 422 and 440 Contacts) .156 [3.96] Contact Spacing x .200 [5.08] Row Spacing





## **SECTION A-A**



## **See Accompanying Pages for:**

- **Contact Bend Details**
- **Mounting Options**

307 / 357 Card Edge Connector Part Number: 357-026-459-278



307 ENG MASTER J.LEE DATE: AUG. 11/09 NTS SHEET 1 OF 3 307 Assembly



