
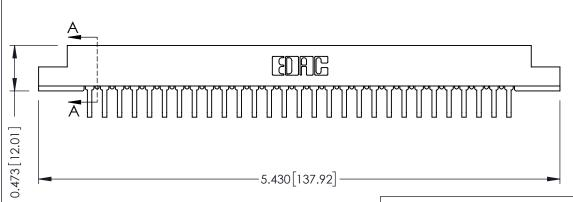
Mounting Option #4-40 Unified Threaded Inserts **Contact Detail**

90 Degree Bend (Code 422 and 440 Contacts)

.156 [3.96] Contact Spacing x .200 [5.08] Row Spacing

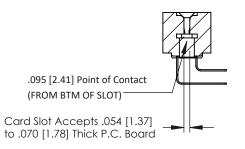




SECTION A-A

307 ENG MASTER

DATE: AUG. 11/09



J.LEE

307 / 357 Card Edge Connector Part Number: 307-058-458-208

YOUR CONNECTION TO QUALITY & SERVICE

NTS SHEET 1 OF 3 307 Assembly

See Accompanying Pages for:

- **Contact Bend Details**
- **Mounting Options**



