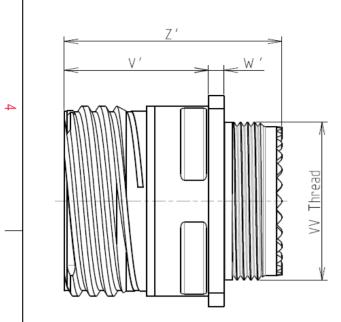

т	۵ D	п	m	0







LAYOUT SHOWN AS

Keying Shown as example

## CHARACTERISTICS

BASIC SERIES:

SHELL SIZE : 11

PLATING : M = Nickel

Н

SHELL TYPE : Square Flange Receptacle

CONTACT TYPE : Standard Crimp Contact

ယ

-Standard : Based on MIL-DTL-38999 Series III

	-Shell Material	: Composite		
	-Shell Plating	: Nickel		
	-Insulator	: Thermoplastic		
	-Contacts	: Copper Alloy		
	-Seals & Grommet	: Silicon Elastomer		
$\sim$	-Contact Plating	: Gold over copper Alloy 0.8µm minimum		
	-Durability	: 500 Mating cycles		
	-Delivered with Souria	u contacts and Accessories		
	-Temperature Range	<ul> <li>-65°C to +200°C</li> </ul>		
	-Salt Spray	: 2000 hours		
	-Mass	: 9.1 g ± 10%		

8D 0

G

11

Μ

22

Ρ

F

А

Dim	Nominal
Р	3.25±0.2
РР	4.93±0.2
R1	20.62
R2	18.26
S	26.2±0.3
V'	19.5+1.4/-0
W'	2.1/3.65
Ζ'	32 Max
VV THREAD	M15x1-6g

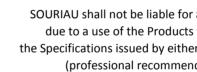
**ORIENTATION : A** 

D

CONTACT TYPE : PIN(500 Matings)

Е

CONTACT LAYOUT : 11-22





С

σ		A		
				4
AS EXAMPLE				3
r any non-conformit s which does not co er of the Parties or I ndation, technical n untry Jurisc FR	mply with by a third part			2
1M22PA				
	CUSTO		MOD N°	
customer drawing site Receptacle 8D series				
ar :		PROJECT 59		1
J.COM This document is the property of SOURIAU it must not be reproduced or communicated without permission				
U DRG N° M22PA-C			SHEET 1/2	
В		Α		1

		Contact Layout				Panel Cut
4	(	22*				RUARE FLANGE RECEPTACLE (TYPE 0) REAR MOUNTING
	Ctc A B	4#22D 11-22 X Y 1.905 1.905 1.905 -1.905	- - -		¥	ØT ØT
ယ	C D	-1.905 -1.905 -1.905 1.905				Dim ØA ØAA R1 ØT
	+					SOURIAU shall not be liable for a due to a use of the Products the Specifications issued by either (professional recommend
2						PN: 8D011
					A 07-10-201 ISS DATE Designed By:	6 First Release Latest modification - by Date:
<b>_</b>					TITLE SCALE NA	General linear Tolerances: ±
					FORMAT	J WWW.SOURIAU SOURIA
	Н	G	F	E	A3	8D011N
					¥	

Т

ш

т

G

0

