Mounting Option
.156 (3.96) Dia. Mounting Holes

Contact Detail

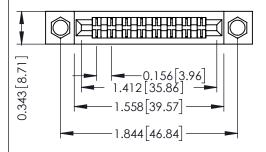
Extender Board Bend (Code 500 Contacts)
.156 [3.96] Contact Spacing x .200 [5.08] Row Spacing

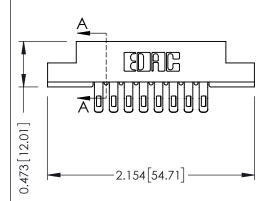
THIS IS A C.A.D. GENERATED DRAWING DO NOT MAKE MANUAL REVISIONS TO MAS

A

ISSUE NUMBER

ORIGINAL





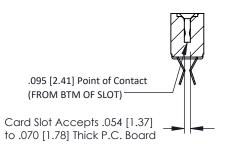
See Accompanying Pages for:

- Contact Bend Details
- Mounting Options

SECTION A-A

307 ENG MASTER
DATE: AUG. 11/09

SHEET 1 OF 3



J.LEE

307 Assembly

NTS

| 307 / 357 Card Edge Connector | | | ACAD |
|-------------------------------|----------------------------|---|--------|
| Part Number: 357-016-555-204 | | | DRAWN |
| FUIT NUMBEL 337-016-333-204 | | | CHECK |
| | EDAC INC | THESE DRAWINGS AND SPECIFICATIONS ARE THE PROPERTY OF EDAC INC.,AND SHALL NOT BE REPRODUCED,OR COPIED OR USED AS THE BASIS FOR THE | SCALE: |
| | TORONTO, ONTARIO CANADA | | DRAWIN |
| YOUR CONNECTION TO | QUALITY & SERVICE | MANUFACTURE OR SALE OF APPARATUS WITHOUT WRITTEN PERMISSION | |



