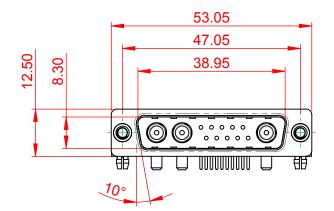
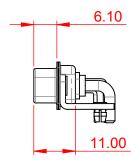


THIS IS A C.A.D. GENERATED DRAWING DO NOT MAKE MANUAL REVISIONS TO MASTER.



ISSUE NUMBER **ORIGINAL** 





#### NOTES:

MATERIAL:

HOUSING: THERMOPLASTIC POLYESTER, UL94V-0

SHELL: STEEL, Sn or Ni PLATED

CONTACT: COPPER ALLOY SEE ORDERING GUIDE FOR PLATING

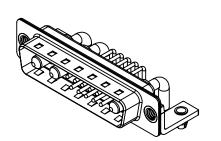
OPERATING TEMPERATURE: -55°C ~ 125°C

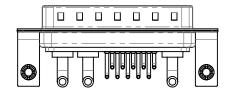
SIGNAL CONTACT CURRENT RATING: 5A PER CONTACT

SIGNAL CONTACT RESISTANCE: 10mΩ MAX. INSULATOR RESISTANCE:  $5000M\Omega$  min.

**DIELECTRIC** 

WITHSTANDING VOLTAGE: 1000V AC rms





### **COMBINATION D-SUB**



EDAC INC TORONTO, ONTARIO CANADA

THESE DRAWINGS AND SPECIFICATIONS ARE THE PROPERTY OF EDAC INC..AND SHALL NOT BE REPRODUCED,OR COPIED OR USED AS THE BASIS FOR THE MANUFACTURE OR SALE OF APPARATUS WITHOUT WRITTEN PERMISSION.

|   | SW REFERENCE NO.: 629 COMBO ASSEMBLY |                    |  |
|---|--------------------------------------|--------------------|--|
|   | DRAWN: C.B                           | DATE: JAN. 01/2019 |  |
|   | CHECKED:                             | DATE:              |  |
|   | SCALE: (IN C.A.D. 1:1)               | SHEET 1 OF 4       |  |
| ĺ | DRAWING NUMBER: 629-13W3240-2TB      |                    |  |

629-13W3240-2TB

PART NUMBER:

THIS SERIES FULLY CONFORMS TO THE EUROPEAN UNION DIRECTIVES 2011/65/EU FOR RoHS COMPLIANCY.

TOLERANCE UNLESS OTHERWISE SPECIFIED

.X ±0.25 .XX ±0.13 .XXX ±0.05

THIS IS A C.A.D. GENERATED DRAWING DO NOT MAKE MANUAL REVISIONS TO MASTER.



ISSUE NUMBER (1) **ORIGINAL** 

00 2W2

(COO) o

0 (.0.

2WK2

5W1

000)0 3W3








11W1

000000 5W5

000 ...0 9W4



13W3

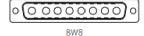




000000:::



17W5



00\*\*\*\*\*\*\*\*\* 25W3


13W6




0000000


21W4











## **COMBINATION D-SUB**

EDAC INC

CANADA



THESE DRAWINGS AND SPECIFICATIONS ARE THE PROPERTY OF EDAC INC..AND SHALL NOT BE REPRODUCED,OR COPIED OR USED AS THE BASIS FOR THE MANUFACTURE OR SALE OF APPARATUS WITHOUT WRITTEN PERMISSION.

| DRAWN: C.B                      |  | DATE: | JAN.  | 01/20 | 19 |  |
|---------------------------------|--|-------|-------|-------|----|--|
| CHECKED:                        |  | DATE: |       |       |    |  |
| SCALE: N.T.S                    |  | SHEET | 2     | OF    | 6  |  |
| DRAWING NUMBER: 629-13W3240-2TB |  |       | ISSUE | Ξ     |    |  |

629-13W3240-2TB

629 COMBO ASSEMBLY

SW REFERENCE NO .:

PART NUMBER:

COMPLIANT

TOLERANCE UNLESS OTHERWISE SPECIFIED .X ±0.25 .XX ±0.13

.XXX ±0.05

THIS IS A C.A.D. GENERATED DRAWING DO NOT MAKE MANUAL REVISIONS TO MASTER.



ISSUE NUMBER ORIGINAL

2W2 / 2WK2

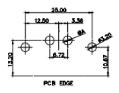
3W3 / 3WK3

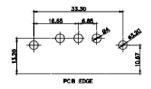
5W1 Male/Female

24W7 Male/Female

21W4 Male/Female

27W2 Male/Female





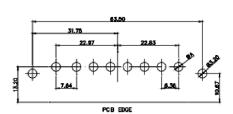


PCB EDGE

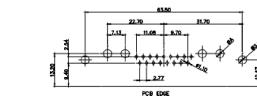


5W5 Male

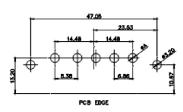
8W8 Male



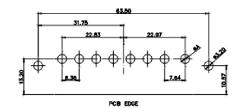
7W2 Male/Female



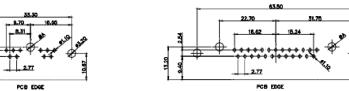
5W5 Female



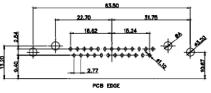
8W8 Female



11W1 Male/Female

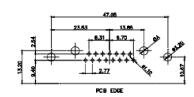


17W2 Male/Female

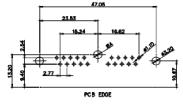


CURRENT RATING / ØA

10A / 2.2 20A / 3.3 30A / 3.7 40A / 4.2



21W1 Male/Female



## **COMBINATION D-SUB**



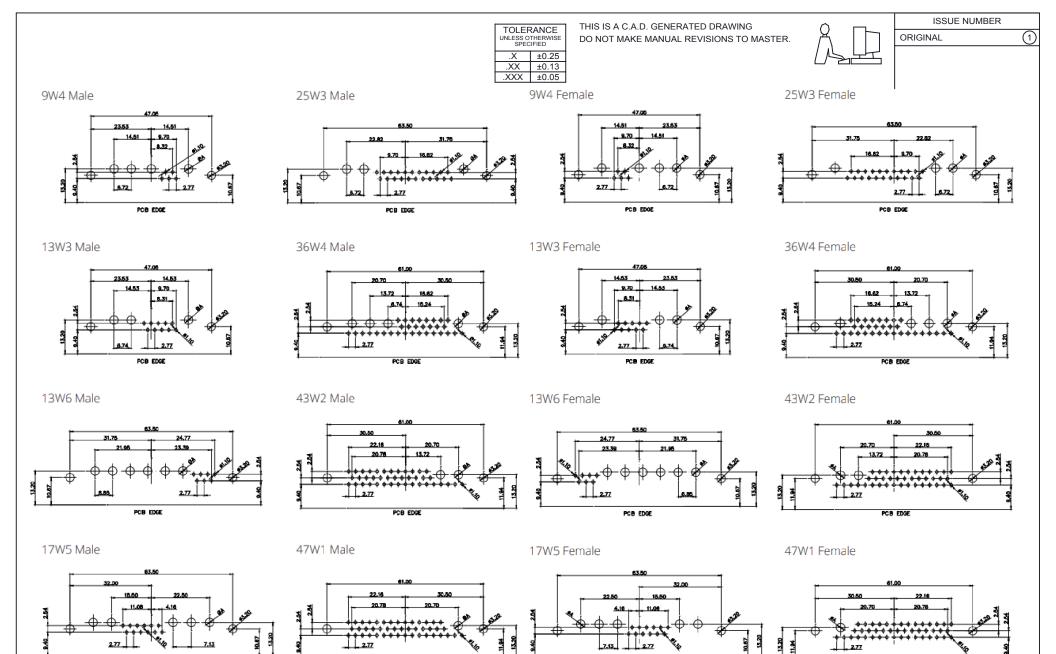


EDAC INC TORONTO, ONTARIO CANADA

THESE DRAWINGS AND SPECIFICATIONS ARE THE PROPERTY OF EDAC INC..AND SHALL NOT BE REPRODUCED,OR COPIED OR USED AS THE BASIS FOR THE MANUFACTURE OR SALE OF APPARATUS WITHOUT WRITTEN PERMISSION.

| SW REFERENCE NO.: 629  | 9 COMBO ASSEMBLY   |
|------------------------|--------------------|
| DRAWN: C.B             | DATE: JAN. 01/2019 |
| CHECKED:               | DATE:              |
| SCALE: N.T.S           | SHEET 3 OF 4       |
| DRAMING NUMBER: 620 12 | W2240 2TB          |

DRAWING NUMBER: 629-13W3240-2TB ISSUE PART NUMBER: 629-13W3240-2TB





THIS SERIES FULLY CONFORMS TO THE EUROPEAN UNION DIRECTIVES 2011/65/EU FOR RoHS COMPLIANCY.

PCB EDGE

# **COMBINATION D-SUB**



PCB EDGE

EDAC INC TORONTO, ONTARIO CANADA

THESE DRAWINGS AND SPECIFICATIONS ARE THE PROPERTY OF EDAC INC.,AND SHALL NOT BE REPRODUCED,OR COPIED OR USED AS THE BASIS FOR THE MANUFACTURE OR SALE OF APPARATUS WITHOUT WRITTEN PERMISSION.

PCB EDGE

| SW REFERENCE NO.: 629 C | COMBO ASSEMBLY     |  |
|-------------------------|--------------------|--|
| DRAWN: C.B              | DATE: JAN. 01/2019 |  |
| CHECKED:                | DATE:              |  |
| SCALE: N.T.S            | SHEET 4 OF 4       |  |
| DD 444410 44410 DD      |                    |  |

DRAWING NUMBER: 629-13W3240-2TB **ISSUE** 629-13W3240-2TB PART NUMBER: