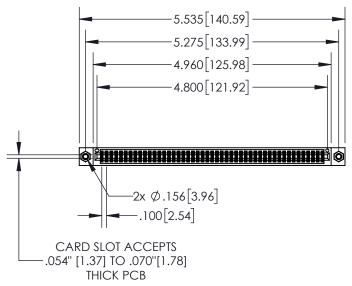
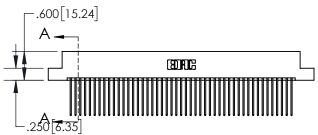
**Contact Dimensions:** 

541-Wire Wrap .025 Sq.(0.64 Sq.) - Tail LG=.750(19.05) .100 (2.54) Contact Spacing x .200 (5.08) Row Spacing





845/895 SERIES HIGH TEMP CARD EDGE CONNECTOR PART NUMBER: 895-094-541-208

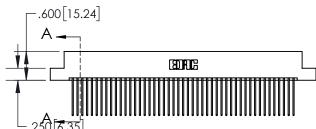
YOUR CONNECTION TO QUALITY & SERVICE

CANADA

ACAD REFERENCE NO. 845-ENG-MASTER DRAWN: R.STA.MONICA DATE:MAY.16/2017 1:2 SHEET 1 OF 2

845-ENG-MASTER

5.535[140.59]
5.275[133.99]
4.960[125.98]
4.800[121.92]
2x Ø.156[3.96]
.100[2.54]
CARD SLOT ACCEPTS054" [1.37] TO .070"[1.78]
THICK PCB



INSULATOR MATERIAL: THERMOPLASTIC, UL 94V-0

CONTACT MATERIAL; COPPER TIN ALLOY CONTACT PLATING: GOLD ON THE MATING AREA, TIN PLATING ON THE CONTACT TAILS, NICKEL UNDERPLATE

.330[8.38] **CARD SLOT** .370 [9.40] **SECTION A-A** .160 4.06 .150 [3.81

POINT OF

1

CONTACT

**--**.200 [5.08]







- INSULATOR MATERIAL: THERMOPLASTIC POLYESTER, UL 94V-0 DAP MATERIAL AVAILABLE UPON REQUEST
- CONTACT MATERIAL; COPPER ALLOY

CONTACT PLATING: GOLD ON THE MATING AREA, TIN PLATING ON THE CONTACT TAILS, NICKEL UNDERPLATE

## 845/895 SERIES HIGH TEMP CARD EDGE CONNECTOR CONTACT CODE 555,556,558,559,560 DIMENSIONS

YOUR CONNECTION TO QUALITY & SERVICE

	ACAD REFERENCE NO	. 845-ENG-MASTER
	DRAWN: R.STA.MONICA	DATE:MAY.16/2017
	CHECKED:	DATE:
	SCALE: 1:1	SHEET 2 OF 2
D	DRAWING NUMBER	ISSUE

845-ENG-MASTER