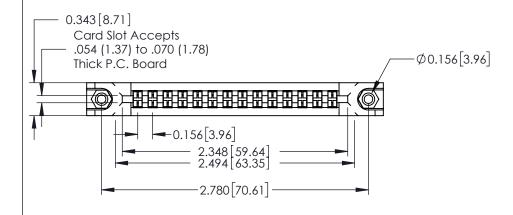
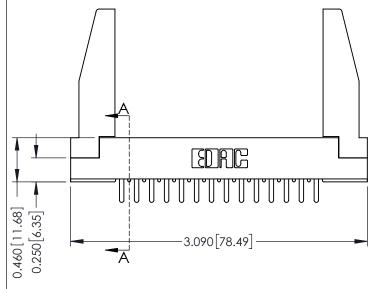
## **Mounting Option** 178-In-Line Card Guides

## **Contact Detail**

520-P.C. Tail .046x.015(1.17x0.38) - Tail LG.=.213(5.41) .156 [3.96] Contact Spacing with Single Centreline Row

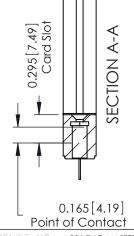






## **See Accompanying Pages for:**

- **Mounting Options**
- **Features and Specifications**



306 / 316 / 356 Card Edge Connector
Part Number: 306-014-520-178



ACAD REFERENCE NO	306 ENG MASTER
DRAWN: J.LEE	DATE: <b>SEPT. 14/09</b>
CHECKED:	DATE:
SCALE: NTS	SHEET 1 OF 2
DRAWING NUMBER	ISSUE
306 Assembly	1

