## **Mounting Option** 107-M3-0.5 Metric Threaded Inserts 0.343[8.71] Card Slot Accepts Thick P.C. Board

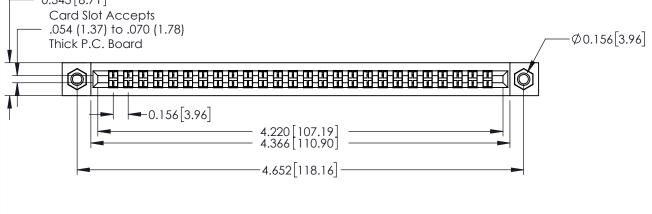
## **Contact Detail**

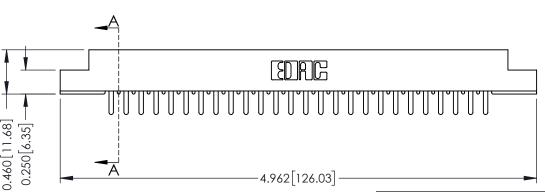
420-P.C. Tail .046x.015(1.17x0.38) - Tail LG.=.213(5.41) .156 [3.96] Contact Spacing with Single Centreline Row

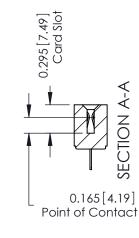
THIS IS A C.A.D. GENERATED DRAWING DO NOT MAKE MANUAL REVISIONS TO MASTER.



ISSUE NUMBER ORIGINAL







## **See Accompanying Pages for:**

**Mounting Options** 

306 / 316 / 356 Card Edge Connector Part Number: 306-026-420-107

YOUR CONNECTION TO QUALITY & SERVICE

**EDAC INC** TORONTO, ONTARIO CANADA

THESE DRAWINGS AND SPECIFICATIONS ARE THE PROPERTY OF EDAC INC., AND SHALL NOT BE REPRODUCED, OR COPIED OR USED AS THE BASIS FOR THE MANUFACTURE OR SALE OF APPARATUS WITHOUT WRITTEN PERMISSION.

ACAD REFERENCE NO.	306 ENG MASTER	
DRAWN: J.LEE	DATE: SEPT. 14/09	
CHECKED:	DATE:	
SCALE: NTS	SHEET	1 <b>OF</b> 2
DRAWING NUMBER		ISSUE
00/ 4		, ,

306 Assembly

