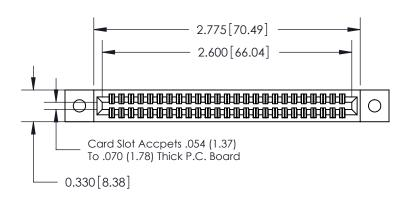
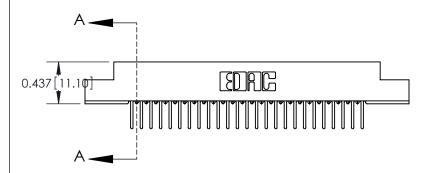
Mounting Option

02-.128 (3.25) Dia. Mounting Holes

Contact Detail

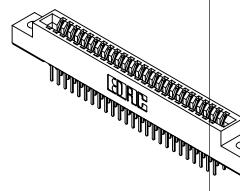
521-P.C. Tail .025x.013(0.64x0.33) - Tail LG.=.260(6.60) .100 [2.54] Contact Spacing x .140 [3.56] Row Spacing

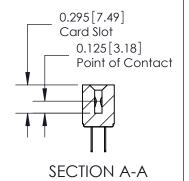




See Accompanying Pages for:







341/391 Series Card Edge Connector Part Number: 391-050-521-202

Contact Bend Details Mounting Options Features and Specifications

YOUR CONNECTION TO QUALITY & SERVICE

	ACAD REFERENCE NO. 341 ENG MASTE		
	DRAWN: J.LEE	DATE: SEPT. 03/09	
	CHECKED:	DATE:	
	SCALE: NTS	SHEET 1 OF 3	
)	DRAWING NUMBER	ISSUE	

341 Assembly

DRIGINAL

1

Bend Detail







Mounting Options



341/391 Series Card Edge C	ACAD REFERENCE NO. 341 ENG MASTER				
Bend Detail and Mounting	DRAWN: J.LEE	DATE: SE	DATE: SEPT. 03/09		
bend bending in Moonling Ophons		CHECKED:	DATE:		
EDAC INC	TORONTO, ONTARIO CANADA CANADA ARE THE PROPERTY OF EDAC INC.,AND SHALL NOT BE REPRODUCED,OR COPIED OR USED AS THE BASIS FOR THE MANUFACTURE OR SALE OF APPARATUS	SCALE: NTS	SHEET 2	2 OF 3	
		DRAWING NUMBER		ISSUE	
		341 Assembly		1	

ISSUE NUME

ORIGINA

Features

- UL Recognized
- .100 (2.54) Contact Spacing x .140 (3.56) Row Spacing
- Accepts .062 (1.57) Nominal Thickness P.C. Board
- Low Profile Insulator Body .437 (12.01)
- Contact Termination Options include P.C. Tail, Wire Hole, and Extender Board Bends
- Single or Dual Row Configurations
- Variety of Mounting Options
- Accepts Between Contact and In-Contact Polarizing Keys

Specifications

- Insulator Material: Thermoplastic Polyester, UL 94V-0
- Contact Material: Copper, Nickel, Tin Alloy CA-725
- Contact Plating: Gold on the Mating Area, Tin on the Contact Tails, Nickel Underplate
- Current Rating: 3 Amperes Continuous
- Contact Resistance: 10 Milliohms Maximum
- Dielectric Withstanding Voltage: 1200 V AC rms at Sea Level Between Adjacent Contacts
- Insulation Resistance: 5000 Megohms Minimum
- Operating Temperature: -65 to +105 Degrees C
- Insertion Force: 16 oz (4.45 N) Maximum per Contact Pair when Tested with a .070 (1.78) Thick Gauge
- Withdrawal Force: 1 oz (0.28 N) Minimum per Contact Pair when Tested with a .054 (1.37) Thick Gauge

341/391 Series Card Edge C	341/391 Series Card Edge Connector		ACAD REFERENCE NO. 341 ENG MASTER			
Features and Specifications		DRAWN: J.LEE DATE: SEI		PT. 03/09		
		CHECKED:		DATE:		
EDAC INC	THESE DRAWINGS AND SPECIFICATIONS	SCALE:	NTS	SHEET :	3 OF 3	
TORONTO, ONTARIO	ARE THE PROPERTY OF EDAC INC.,AND SHALL NOT BE REPRODUCED,OR COPIED OR USED AS THE BASIS FOR THE MANUFACTURE OR SALE OF APPARATUS WITHOUT WRITTEN PERMISSION.	DRAWING	NUMBER		ISSUE	
YOUR CONNECTION TO QUALITY & SERVICE		3	41 Assembly		1	