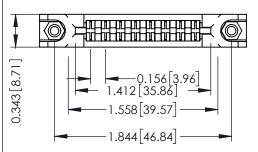
Mounting Option
In-Line Card Guides

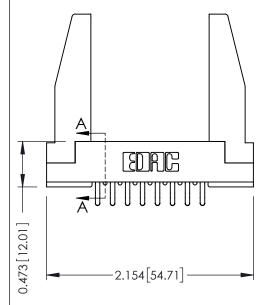
Contact Detail

Extender Board Bend (Code 520 Contacts)
.156 [3.96] Contact Spacing x .200 [5.08] Row Spacing

THIS IS A C.A.D. GENERATED DRAWING DO NOT MAKE MANUAL REVISIONS TO MAS A

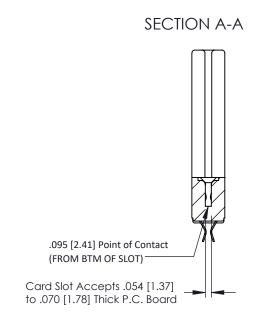
ORIGINAL





See Accompanying Pages for:

- Contact Bend Details
- Mounting Options



ACAD REFERENCE NO.

307 ENG MASTER

307 / 357 Card Edge Connector Part Number: 357-016-556-278						
	EDAC INC toronto, ontario canada	THESE DRAWINGS ARE THE PROPER SHALL NOT BE F OR USED AS THI MANUFACTURE O				
YOUR CONNECTION TO	QUALITY & SERVICE	WITHOUT WRITTEN				

-278					
		DRAWN:	J.LEE	DATE: AUG. 11/09	
		CHECKED:		DATE:	
	THESE DRAWINGS AND SPECIFICATIONS ARE THE PROPERTY OF EDAC INCAND	SCALE:	NTS	SHEET	1 OF 3
0	SHALL NOT BE REPRODUCED, OR COPIED OR USED AS THE BASIS FOR THE	DRAWING	NUMBER		ISSUE
СE	MANUFACTURE OR SALE OF APPARATUS WITHOUT WRITTEN PERMISSION.	3	07 Assembly		1



