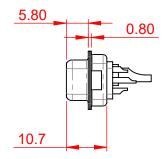
67.00 61.00 52.20 00000000000 0000000000000000 15.40 10.75

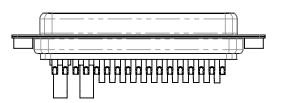
| TOLERANCE<br>UNLESS OTHERWIS<br>SPECIFIED |      |       |
|---|------|-------|
|   | .X   | ±0.25 |
|   | .XX  | ±0.13 |
|   | .XXX | ±0.05 |

THIS IS A C.A.D. GENERATED DRAWING DO NOT MAKE MANUAL REVISIONS TO MASTER.



ISSUE NUMBER **ORIGINAL** 





#### **NOTES:**

MATERIAL:

HOUSING: THERMOPLASTIC POLYESTER, UL94V-0

SHELL: STEEL, Sn or Ni PLATED

CONTACT: COPPER ALLOY SEE ORDERING GUIDE FOR PLATING

OPERATING TEMPERATURE: -55°C ~ 125°C

SIGNAL CONTACT CURRENT RATING: 5A PER CONTACT

SIGNAL CONTACT RESISTANCE: 10mΩ MAX. INSULATOR RESISTANCE:  $5000M\Omega$  min.

**DIELECTRIC** 

WITHSTANDING VOLTAGE: 1000V AC rms

**COMBINATION D-SUB** 

# THIS SERIES FULLY CONFORMS TO THE EUROPEAN UNION DIRECTIVES 2011/65/EU FOR RoHS COMPLIANCY.



EDAC INC TORONTO, ONTARIO CANADA

THESE DRAWINGS AND SPECIFICATIONS ARE THE PROPERTY OF EDAC INC..AND SHALL NOT BE REPRODUCED, OR COPIED OR USED AS THE BASIS FOR THE MANUFACTURE OR SALE OF APPARATUS WITHOUT WRITTEN PERMISSION.

| SW REFERENCE NO.: 628 C         | OMBO ASSEMBLY      |   |
|---------------------------------|--------------------|---|
| DRAWN: C.B                      | DATE: JAN. 01/2019 |   |
| CHECKED:                        | DATE:              |   |
| SCALE: (IN C.A.D. 1:1)          | SHEET 1 OF 4       |   |
| DRAWING NUMBER: 628-43W2622-2TA |                    | _ |

DRAWING NUMBER: 028-43VV2022-21A PART NUMBER: 628-43W2622-2TA

TOLERANCE UNLESS OTHERWISE SPECIFIED

.X ±0.25 .XX ±0.13 .XXX ±0.05

THIS IS A C.A.D. GENERATED DRAWING DO NOT MAKE MANUAL REVISIONS TO MASTER.



ISSUE NUMBER (1) **ORIGINAL** 

00 2W2

2WK2

o (°:⊙:°

5W1

00000 3W3

0000) 3WK3

0...0 7W2

...0...

11W1

00000 5W5

9W4

000::::0

13W3

0:::::::0 17W2

..... 21W1

000000:::

00000 17W5

00000000 8W8

000::::::0 25W3

13W6

O ::::::::::: O 27W2

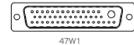
0000000

21W4

00000000 24W7

0.00::::::0 36W4





## **COMBINATION D-SUB**

YOUR CONNECTION TO QUALITY & SERVICE

EDAC INC TORONTO, ONTARIO CANADA

THESE DRAWINGS AND SPECIFICATIONS ARE THE PROPERTY OF EDAC INC..AND SHALL NOT BE REPRODUCED, OR COPIED OR USED AS THE BASIS FOR THE MANUFACTURE OR SALE OF APPARATUS WITHOUT WRITTEN PERMISSION.

|   | SW REFERENCE NO.: 62  | 28 COMBO ASSEMBLY  |
|---|-----------------------|--------------------|
|   | DRAWN: C.B            | DATE: JAN. 01/2019 |
|   | CHECKED:              | DATE:              |
| 3 | SCALE: N.T.S          | SHEET 2 OF 6       |
| D | DRAWING NUMBER: 628-4 | 3W2622-2TA ISSUE   |

028-43VV2022-21A PART NUMBER: 628-43W2622-2TA



TOLERANCE UNLESS OTHERWISE SPECIFIED .X ±0.25 .XX ±0.13

.XXX ±0.05

THIS IS A C.A.D. GENERATED DRAWING DO NOT MAKE MANUAL REVISIONS TO MASTER.



ISSUE NUMBER ORIGINAL

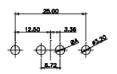
2W2 / 2WK2

3W3 / 3WK3

5W1 Male/Female

7W2 Male/Female

24W7 Male/Female

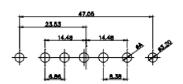




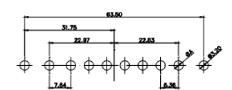


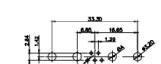


5W5 Male

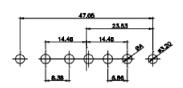


8W8 Male

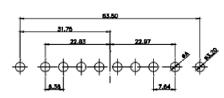




5W5 Female



8W8 Female



11W1 Male/Female

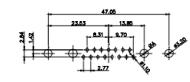


27W2 Male/Female

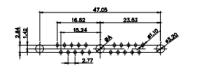
21W4 Male/Female



17W2 Male/Female



21W1 Male/Female



## CURRENT RATING / ØA

10A / 2.2 20A / 3.3 30A / 3.7

40A / 4.2

**COMBINATION D-SUB** 



EDAC INC TORONTO, ONTARIO CANADA

THESE DRAWINGS AND SPECIFICATIONS ARE THE PROPERTY OF EDAC INC.,AND SHALL NOT BE REPRODUCED,OR COPIED OR USED AS THE BASIS FOR THE MANUFACTURE OR SALE OF APPARATUS WITHOUT WRITTEN PERMISSION.

| SW REFERENCE NO.: 628 COMBO ASSEMBLY |  |       |      |       |    |  |
|--------------------------------------|--|-------|------|-------|----|--|
| DRAWN: C.B                           |  | DATE: | JAN. | 01/20 | 19 |  |
| CHECKED:                             |  | DATE: |      |       |    |  |
| SCALE: N.T.S                         |  | SHEET | 3    | OF    | 4  |  |
| DRAWING NUMBER: 628-43W2622-2TA      |  | ISSUE | :    |       |    |  |

628-43W2622-2TA

PART NUMBER:

THIS SERIES FULLY CONFORMS TO THE EUROPEAN UNION DIRECTIVES 2011/65/EU FOR RoHS COMPLIANCY.

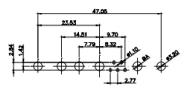


THIS IS A C.A.D. GENERATED DRAWING DO NOT MAKE MANUAL REVISIONS TO MASTER.



ISSUE NUMBER ORIGINAL

9W4 Male







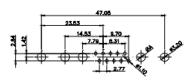
9W4 Female



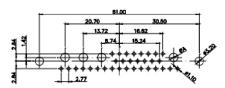
25W3 Female



13W3 Male



36W4 Male



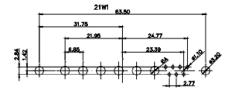
13W3 Female



36W4 Female



13W6 Male



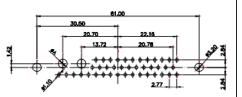
43W2 Male



13W6 Female



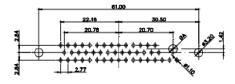
43W2 Female



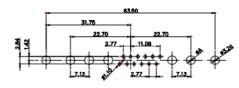
17W5 Male



47W1 Male



17W5 Female



47W1 Female



## **COMBINATION D-SUB**



EDAC INC TORONTO, ONTARIO CANADA

THESE DRAWINGS AND SPECIFICATIONS ARE THE PROPERTY OF EDAC INC.,AND SHALL NOT BE REPRODUCED,OR COPIED OR USED AS THE BASIS FOR THE MANUFACTURE OR SALE OF APPARATUS WITHOUT WRITTEN PERMISSION.

| SW REFERENCE NO.: | 628 COMBO ASSEMBLY |
|-------------------|--------------------|
| DRAWN: C.B        | DATE: JAN. 01/2019 |
| CHECKED:          | DATE:              |
| SCALE: N.T.S      | SHEET 4 OF 4       |
|                   |                    |

628-43W2622-2TA DRAWING NUMBER: ISSUE PART NUMBER: 628-43W2622-2TA

THIS SERIES FULLY CONFORMS TO THE EUROPEAN UNION DIRECTIVES 2011/65/EU FOR RoHS COMPLIANCY.