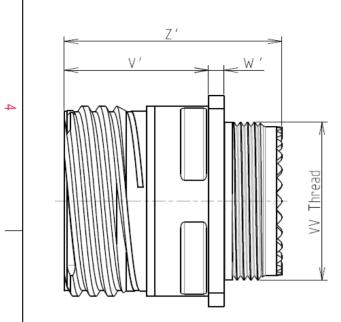
| т | ۵ | н т | m | 0 |
|---|---|------------|---|---|
| | | | | |







Keying Shown as example

CHARACTERISTICS

ယ

 \sim

-Mass

BASIC SERIES:

SHELL TYPE : Square Flange Receptacle

-Standard : Based on MIL-DTL-38999 Series III

| -Shell Material | : Composite | | | |
|--|--|--|--|--|
| -Shell Plating | : Olive drab Cadmium | | | |
| -Insulator | : Thermoplastic | | | |
| -Contacts | : Copper Alloy | | | |
| -Seals & Grommet | : Silicon Elastomer | | | |
| -Contact Plating | : Gold over copper Alloy $0.8 \mu m$ minimum | | | |
| -Durability | : 500 Mating cycles | | | |
| -Delivered with Souriau contacts and Accessories | | | | |
| -Temperature Range | : -65°C to +175°C | | | |
| -Salt Spray | : 2000 hours | | | |

: 32.8 g ± 10%

8D 0

21


J

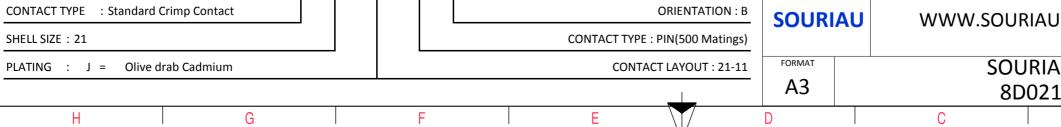
11

Ρ

В

| • • | | | |
|---------------------|-------------|--|--|
| Connector dimension | | | |
| Dim | Nominal | | |
| Р | 3.25±0.2 | | |
| PP | 4.93±0.2 | | |
| R1 | 31.75 | | |
| R2 | 29.36 | | |
| S | 39.7±0.3 | | |
| V' | 18.7+1.4/-0 | | |
| W' | 2.1/4.35 | | |
| Ζ' | 32 Max | | |
| VV THREAD | M31x1-6g | | |





| 0 | | σ | | Þ | | |
|---|------------------------------------|---|--|----------------------------|--------------|---|
| | | | | | | |
| LAYOUT SHOWN AS EXAMPLE | | | | | | |
| SOURIAU shall not be liable for any non-conformity or damage due to a use of the Products which does not comply with the Specifications issued by either of the Parties or by a third party (professional recommendation, technical notice.) | | | | | | 2 |
| PN: 8D021J11PB | | | | | | |
| Tatest modification - by Date: CUSTOMER DRAWING | | | | | MOD N° | |
| Composite Receptacle 8D series | | | | | | |
| $] \bigoplus$ | General linear Tolerances: ± | | | DS / PROJECT 859 | | 1 |
| WWW.SOURIAU.COM This document is the property of SOURIAU it must not be reproduced or communicated without permission | | | | | | |
| SOURIAU DRG N° 8D021J11PB-C | | | | | SHEET 1/2 | |
| С | | B | | A | | I |
| | | | | | | |

| | 工 | ۵ | г | m | | 0 | |
|----------|--|--|---|---|--------------|---|------------------|
| | | Contact Layout | | | | Panel C | Cutout |
| 4 | -x (| $ \begin{array}{c} $ | | | | SQUARE FLANGE RECEPTACLE (TYPE 0) REAR MOUNTING | |
| | B +:306 (7.77) C +:348 (8.84) D +:227 (5.77) E +:000 (0.00) F -:227 (5.77) Shell Arrangement no. Nu | Contacts (Insert arrangement 21-11) inn Contact position Location Y-axis position X-axis Y-axis (mm) ID (mm) (mm) (mm) +.332 (8.43) G 348 (8.84) 061 (1.55) 061 (1.55) J 121 (3.07) +.332 (8.43) 270 (6.86) K +.000 (0.00) +.123 (3.12) 353 (8.97) L +.000 (0.00) 115 (.29) 270 (6.86) imber of natacts Size Service Contact Superseding 11 12 I All MS20055- | 5 | | | ØA | |
| ယ | | | | | | Dim ØA ØAA R1 ØT | |
| | - | | | | | SOURIAU shall not be liable fo due to a use of the Product the Specifications issued by eith (professional recomme | ts whi her of |
| N | | | | | | Со | ountry |
| | | | | | | PN: 8D02 | 21J |
| | | | | | | I-2016 First Release ATE Latest modification - by Date: | |
| | | | | | TITL | E Compo | site |
| _ | | | | | SCALE NA | General line Tolerances ± | |
| | | | | | SOUR | AU WWW.SOURIAU | J.C(|
| | | | | _ | FORMAT A3 | SOURIA 8D02 | |
| | Н | G | F | E | D | C | |

