Mounting Option
#4-40 Unified Threaded Inserts

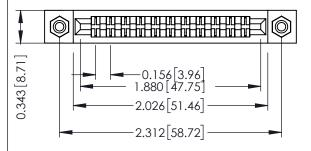
Contact Detail

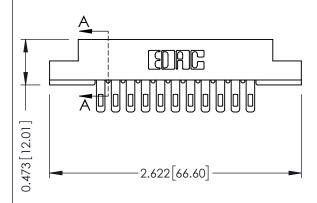
Wire Hole .087x.013(2.21x0.33) - Tail LG .282(7.16) .156 [3.96] Contact Spacing x .200 [5.08] Row Spacing THIS IS A C.A.D. GENERATED DRAWING DO NOT MAKE MANUAL REVISIONS TO MAS

ER.

1220F NOWBER

ORIGINAL





See Accompanying Pages for:

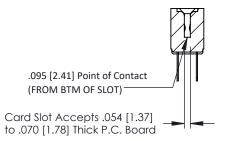
- Contact Bend Details
- Mounting Options

SECTION A-A

307 ENG MASTER

DATE: AUG. 11/09

SHEET 1 OF 3



J.LEE

307 Assembly

NTS

307 / 357 Card Edge Connector			ACAD RE
Part Number: 307-022-400-208			DRAWN:
Part Number, 507-022-400-206			CHECKE
	EDAC INC	THESE DRAWINGS AND SPECIFICATIONS ARE THE PROPERTY OF EDAC INC.,AND SHALL NOT BE REPRODUCED,OR COPIED OR USED AS THE BASIS FOR THE	SCALE:
	TORONTO, ONTARIO		DRAWING
YOUR CONNECTION TO	071111071	MANUFACTURE OR SALE OF APPARATUS WITHOUT WRITTEN PERMISSION.	;



