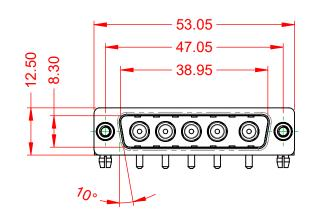
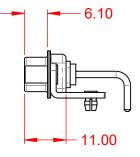
TOLERANCE UNLESS OTHERWISE SPECIFIED DO NOT MAKE MANUAL REVISIONS TO MASTER.





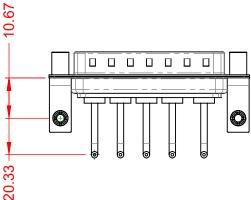




NOTES:

MATERIAL: HOUSING: SHELL: CONTACT:

THERMOPLASTIC POLYESTER, UL94V-0 STEEL, TIN PLATED COPPER ALLOY, GOLD FLASH PLATED



POWER/CO-AX CONTACT RATING: 10

 .X
 ±0.25

 .XX
 ±0.13

 .XXX
 ±0.05

 $\begin{array}{ll} (\text{IF PRESENT}) \\ \text{SIGNAL CONTACT CURRENT RATING:} & 5A \text{ PER CONTACT} \\ \text{SIGNAL CONTACT RESISTANCE:} & 10 \text{m}\Omega \text{ MAX.} \end{array}$

INSULATOR RESISTANCE: DIELECTRIC WITHSTANDING VOLTAGE:

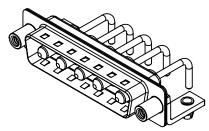
OPERATING TEMPERATURE:

10A (CURRENT) IG: 5A PER CONTACT 10mΩ MAX.

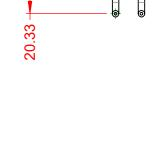
-55°C ~ 125°C

5000MΩ min.

1000V AC rms



			SW REFERENCE NO.: 629 COMBO ASSEMBLY		
	COMBINATION	COMBINATION D-SUB		DATE: JAN. 01/20	19
			CHECKED:	DATE:	
C	EDAC INC	THESE DRAWINGS AND SPECIFICATIONS ARE THE PROPERTY OF EDAC INC. AND	SCALE: (IN C.A.D. 1:1)	SHEET 1 OF	2
ES SY.	YOUR CONNECTION TO QUALITY & SERVICE	SHALL NOT BE REPRODUCED, OR COPIED OR USED AS THE BASIS FOR THE MANUFACTURE OR SALE OF APPARATUS WITHOUT WRITTEN PERMISSION.	DRAWING NUMBER: 629-5W5-250-1T5		ISSUE
			PART NUMBER: 629-5W5	-250-1T5	1





THIS SERIES FULLY CONFORMS TO THE EUROPEAN UNION DIRECTIVES 2011/65/EU FOR RoHS COMPLIANCY.

