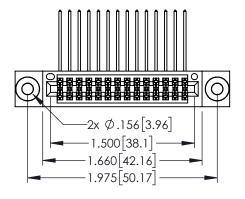
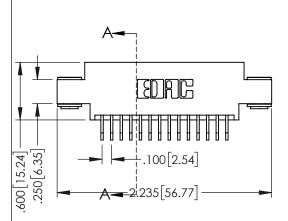
Contact Dimensions: 559-90 Degree Bend (Code 541 Contacts) See Sheet 2 for Contact Code 555, 556, 558, 559, 560 Dimensions







345/395 SERIES CARD EDGE CONNECTOR PART NUMBER: 345-028-559-803

YOUR CONNECTION TO QUALITY & SERVICE

| ACAD REFERENCE NO. 345-ENG-MASTER | | |
|-----------------------------------|------------------|-----|
| DRAWN: R.STA.MONICA | DATE:MAY.16/2017 | |
| CHECKED: | DATE: | |
| SCALE: 1:1 | SHEET 1 0 | F 2 |
| DRAWING NUMBER | ISS | SUE |
| 345-ENG-MASTER | | 1 |

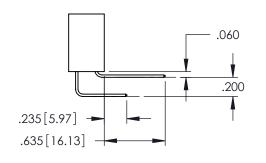
INSULATOR MATERIAL: THERMOPLASTIC PBT BLACK, UL 94V-0 CONTACT MATERIAL; COPPER TIN ALLOY

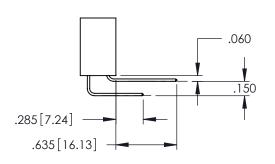
CONTACT PLATING: GOLD ON THE MATING AREA, TIN PLATING ON THE CONTACT TAILS, NICKEL UNDERPLATE

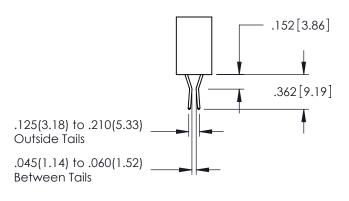
330[8.38] CARD SLOT 160[4.06] POINT OF CONTACT

SECTION A-A









Contact Code 558

Contact Code 559

Contact Code 560

INSULATOR MATERIAL: THERMOPLASTIC POLYESTER, UL 94V-0

DAP MATERIAL AVAILABLE UPON REQUEST

CONTACT MATERIAL; COPPER ALLOY CONTACT PLATING: GOLD ON THE MATING AREA, TIN PLATING ON THE CONTACT TAILS, NICKEL UNDERPLATE

345/395 SERIES CARD EDGE CONNECTOR CONTACT CODE 555,556,558,559,560 DIMENSIONS

YOUR CONNECTION TO QUALITY & SERVICE

| | ACAD REFERENCE NO. 345-ENG-MASTER | | | |
|---|-----------------------------------|------------------|--|--|
| | DRAWN: R.STA.MONICA | DATE:MAY.16/2017 | | |
| | CHECKED: | DATE: | | |
| | SCALE: 1:1 | SHEET 2 OF 2 | | |
| D | DRAWING NUMBER | ISSUE | | |

345-ENG-MASTER