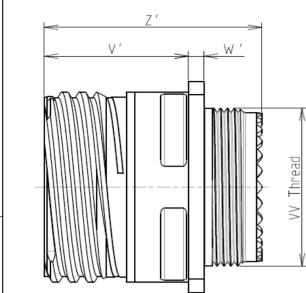
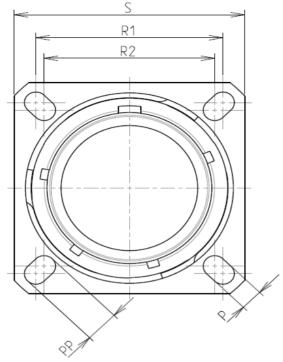

т	۵	н п	m	0







CHARACTERISTICS

4

ω

 \sim

_

-Shell Material	: Composite
-Shell Plating	: Olive drab Cadmium
-Insulator	: Thermoplastic
-Contacts	: Copper Alloy
-Seals & Grommet	: Silicon Elastomer
-Contact Plating	: Gold over copper Alloy $0.8 \mu m$ minim
-Durability	: 500 Mating cycles
-Delivered with Souriau	contacts and Accessories
-Temperature Range	: -65℃ to +175℃

Connector dimension				
Dim	Nominal			
Р	3.25±0.2			
РР	4.39±0.2			
R1	24.61			
R2	23.01			
S	31±0.3			
V'	19.5+1.4/-0			
W'	2.1/3.65			
Ζ'	32 Max			
VV THREAD	M22x1-6g			

T 0 1	П	m		D	0	σ	A		
					LAYOUT SHOP	WWN AS EXAMPLE			4
CHARACTERISTICSStandard : Based on MIL-DTL-38999 Series III	Keying Shown	as example Connector dimension Dim Nominal P 3.25±0.2							
-Shell Material: Composite-Shell Plating: Olive drab Cadmium-Insulator: Thermoplastic-Contacts: Copper Alloy-Seals & Grommet: Silicon Elastomer-Contact Plating: Gold over copper Alloy 0.8μm minimum	-	PP 4.39±0.2 R1 24.61 R2 23.01 S 31±0.3 V' 19.5+1.4/-0 W' 2.1/3.65 Z' 32 Max			due to a use of the Pro the Specifications issued by	mmendation, technical noti	oly with a third party]	2
-Durability : 500 Mating cycles -Delivered with Souriau contacts and Accessories -Temperature Range : -65°C to +175°C -Salt Spray : 2000 hours		VV THREAD M22x1-6g]	A 12-10-201	PN: 8	D015J18JC			_
-san spray . 2000 nours				ISS DATE Designed By:	Latest modification - by Date:		CUSTOMER DRAWING	MOD N°	
				TITLE		nposite Receptacle			-
BASIC SERIES: 8D 0 - 15 J SHELL TYPE : Square Flange Receptacle	18 J C			SCALE NA	-[al linear ances: ±	NPRDS / PROJECT 859		1
CONTACT TYPE : Standard Crimp Contact SHELL SIZE : 15		ORIE CONTACT TYPE : SOCKET (15	NTATION : C	SOURIAL	J WWW.SOUR	IAU.COM	This document is the pro SOURIAU it must not be reprodu communicated without pe	ced or	
PLATING : J = Olive drab Cadmium		CONTACT LAY	YOUT : 15-18	FORMAT A3		RIAU DRG N° 015J18JC-C		SHEET 1/2	
H G	F	E		D	С	В	A	1	_J

		G	г П	m	D		0	
		Contact Layout						Panel Cutou
4		$\begin{array}{c} & \bullet & \bullet \\ & \bullet & \bullet$				SQUARE	FLANGE RECEPTACLE (REAR MOUNTING R1	
	Contact position ID X-axis (mm) A +.065 (1.65) B +.195 (4.95) C +.200 (6.60) D +.195 (4.95) E +.130 (3.30) F +.000 (0.00) G 130 (3.30) H 195 (4.95)	+.113 (2.87) L 065 (1.65) +.252 (6.40) +.000 (0.00) M 065 (1.65) +.113 (2.87) 113 (2.87) N +.065 (1.65) +.113 (2.87) 225 (5.72) P +.130 (3.30) +.000 (0.00) 225 (5.72) R +.065 (1.65) 113 (2.87)						
ယ		Imber of Size Service Contact Supersedes ontacts contacts rating location 18 20 I All MS20052-18						Dim ØA ØAA R1 ØT
							due to a use	not be liable for any of the Products whi issued by either of
2							(professio	onal recommendati Country FR
					A 1 ISS Designed			PN: 8D015J
					SCALE		10	Composite General linear Tolerances:
4					SOL	JRIAU	www.	± SOURIAU.C
		1			FORMA A3			SOURIAU 8D015J1
	Н	G	l F	E	D		С	

