## **Mounting Option**

104-.156 (3.96) Dia. Mounting Holes

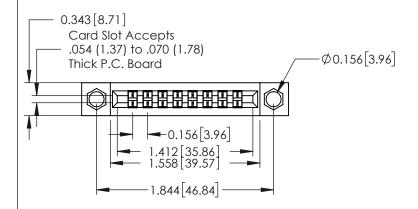
## **Contact Detail**

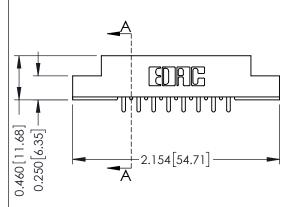
521-P.C. Tail .037x.015(0.94x0.38) - Tail LG.=.125(3.18) .156 [3.96] Contact Spacing with Single Centreline Row

THIS IS A C.A.D. GENERATED DRAWING

1220F MOMBER


ORIGINAL





## **See Accompanying Pages for:**

- Mounting Options
- Features and Specifications



| 306 / 316 / 356 Cara Eage Connector  | The state of the s |                          |        |
|--|--|--------------------------|--------|
| <u> </u>   | DRAWN: J.LEE   | DATE: <b>SEPT. 14/09</b> |        |
| Part Number: 306-008-521-104   | CHECKED:   | DATE:                    |        |
| EDAC INC TORONTO, ONTARIO CANADA  CANADA  THESE DRAWINGS AND SPECIFICATIONS ARE THE PROPERTY OF EDAC INC., AND SHALL NOT BE REPRODUCED, OR COPIED OR USED AS THE BASIS FOR THE | SCALE: NTS   | SHEET                    | 1 OF 2 |
|  | DRAWING NUMBER   |                          | ISSUE  |
| UR CONNECTION TO QUALITY & SERVICE WITHOUT WRITTEN PERMISSION.   | 306 Assembly   |                          | 1      |
| _  |  |                          |        |

