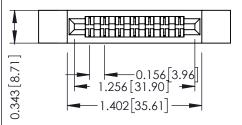
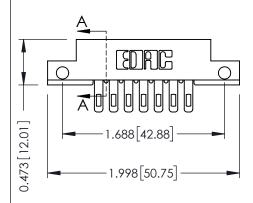
Mounting Option Contact Detail

.128 (3.25) Dia. Side Mounting Holes Wire Hole .087x.013(2.21x0.33) - Tail LG .282(7.16) .156 [3.96] Contact Spacing x .200 [5.08] Row Spacing



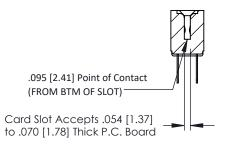




See Accompanying Pages for:

- **Contact Bend Details**
- **Mounting Options**

SECTION A-A



307 / 357 Card Edge Connector Part Number: 307-014-400-212			ACAD REFERENCE NO. 307 ENG MASTER				
			DRAWN:	J.LEE	DATE: AU	IG. 11/09	
			CHECKED:		DATE:		
	TORONTO, ONTARIO CANADA	THESE DRAWINGS AND SPECIFICATIONS ARE THE PROPERTY OF EDAC INC.,AND SHALL NOT BE REPRODUCED,OR COPIED OR USED AS THE BASIS FOR THE MANUFACTURE OR SALE OF APPARATUS WITHOUT WRITTEN PERMISSION.	SCALE:	NTS	SHEET	1 OF 3	
TORC			DRAWING	NUMBER		ISSUE	
OUR CONNECTION TO QUAL			3	07 Assembly		1	



