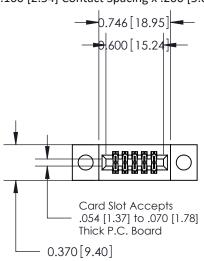
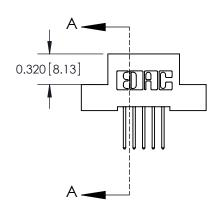
## **Mounting Option**

04-.156 (3.96) Dia. Mounting Holes

## **Contact Detail**

523-P.C. Tail .025 Sq.(0.64 Sq.) - Tail LG=.400(10.16) .100 [2.54] Contact Spacing x .200 [5.08] Row Spacing



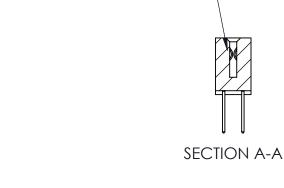


## **See Accompanying Pages for:**

- **Contact Bend Details**
- **Mounting Options**



.240 [6.10] Point of Contact-



| 842/892 Series High Temp Card Edge Connector |
|----------------------------------------------|
| Part Number: 892-010-523-204                 |



| DRAWN: J.LEE   | DATE: OCT. 06/09 |  |  |  |
|----------------|------------------|--|--|--|
| CHECKED:       | DATE:            |  |  |  |
| SCALE: NTS     | SHEET 1 OF 3     |  |  |  |
| DRAWING NUMBER | ISSUE            |  |  |  |

ACAD REFERENCE NO. 842 ENG MASTER

842 Assembly

THIS IS A C.A.D. GENERATED DRAWING DO NOT MAKE MANUAL REVISIONS TO MASTER

ORIGINAL (1)



| 842/892 Series High Temp Card Edge Connector<br>Contact Bend Detail |                                                                 | ACAD REFERENCE NO. 842 ENG MASTER |             |          |          |
|---------------------------------------------------------------------|-----------------------------------------------------------------|-----------------------------------|-------------|----------|----------|
|                                                                     |                                                                 | DRAWN:                            | J.LEE       | DATE: OC | T. 06/09 |
|                                                                     |                                                                 | CHECKE                            | ):          | DATE:    |          |
| EDAC INC                                                            | ARE THE RECEEDING OF FRACTING AND                               |                                   | NTS         | SHEET :  | 2 OF 3   |
| TORONTO, ONTARIO                                                    | SHALL NOT BE REPRODUCED, OR COPIED OR USED AS THE BASIS FOR THE | DRAWING                           | NUMBER      |          | ISSUE    |
| YOUR CONNECTION TO QUALITY & SERVICE                                | MANUFACTURE OR SALE OF APPARATUS                                |                                   | 42 Assembly |          | 1        |

THIS IS A C.A.D. GENERATED DRAWING DO NOT MAKE MANUAL REVISIONS TO MASTER



ISSUE NUMBER

ORIGINAL

1



| 842/892 Series High Temp Card Edge Con<br>Mounting Options   | DRAWN: J.LEE                 |         |        |  |  |
|--------------------------------------------------------------|------------------------------|---------|--------|--|--|
| EDAC INC THESE DRAWINGS AND SPI                              |                              | SHEET 3 | 3 OF 3 |  |  |
|                                                              | ED, OR COPIED DRAWING NUMBER |         | ISSUE  |  |  |
| YOUR CONNECTION TO QUALITY & SERVICE WITHOUT WRITTEN PERMISS |                              |         | 1      |  |  |