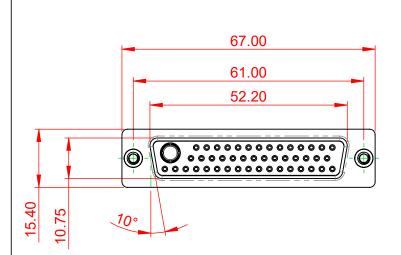


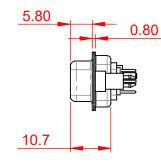
.XXX ±0.05

THIS IS A C.A.D. GENERATED DRAWING DO NOT MAKE MANUAL REVISIONS TO MASTER.



ISSUE NUMBER ORIGINAL (1)







MATERIAL:

HOUSING: THERMOPLASTIC POLYESTER, UL94V-0 SHELL: STEEL, Sn or Ni PLATED CONTACT: COPPER ALLOY SEE ORDERING GUIDE F

OPERATING TEMPERATURE: -55°C ~ 125°C

SIGNAL CONTACT CURRENT RATING: 5A PER CONTACT SIGNAL CONTACT RESISTANCE: 10mQ MAX. INSULATOR RESISTANCE: 5000MΩ min. DIELECTRIC WITHSTANDING VOLTAGE: 1000V AC rms

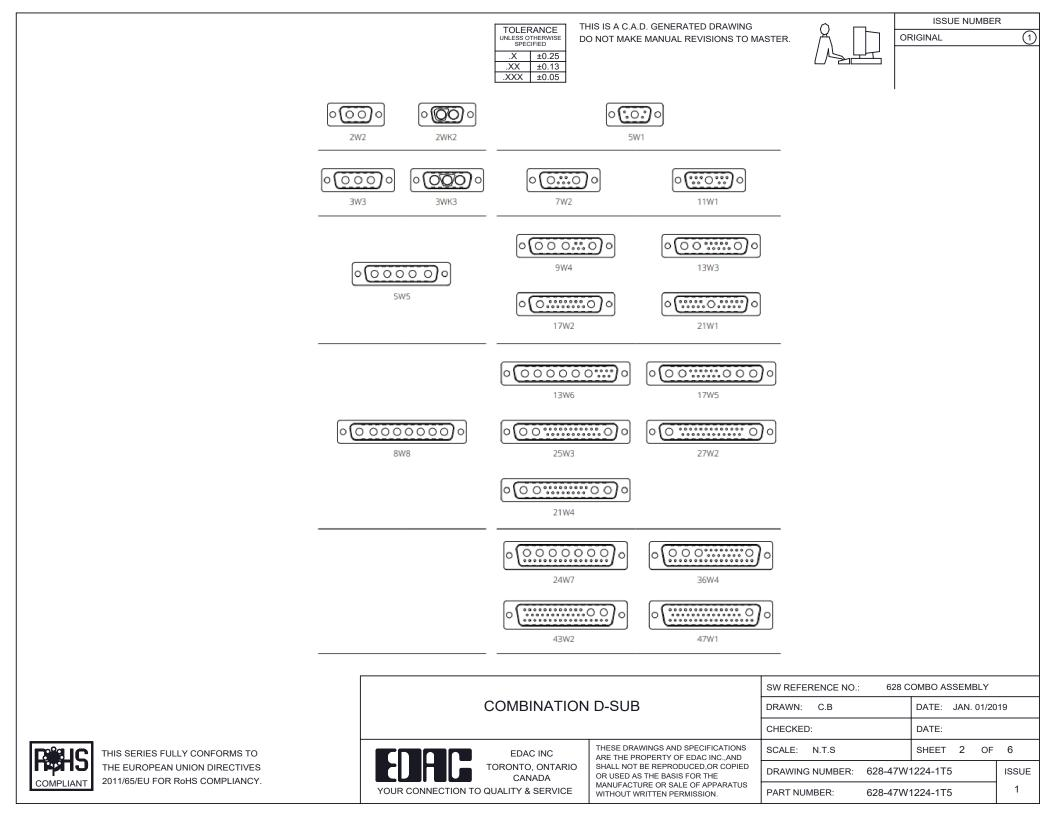
Γ		SW REFERENCE NO.: 628 COMBO ASSEMBLY			
			DRAWN: C.B	DATE: JAN. 01/201	19
			CHECKED:	DATE:	
	EDAC INC	THESE DRAWINGS AND SPECIFICATIONS ARE THE PROPERTY OF EDAC INC.,AND	SCALE: (IN C.A.D. 1:1)	SHEET 1 OF	4
	YOUR CONNECTION TO QUALITY & SERVICE	SHALL NOT BE REPRODUCED, OR COPIED OR USED AS THE BASIS FOR THE MANUFACTURE OR SALE OF APPARATUS WITHOUT WRITTEN PERMISSION.	DRAWING NUMBER: 628-47W1224-1T5		ISSUE
			PART NUMBER: 628-47W <sup>2</sup>	1224-1T5	1



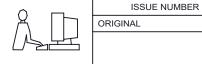
THIS SERIES FULLY CONFORMS TO THE EUROPEAN UNION DIRECTIVES 2011/65/EU FOR RoHS COMPLIANCY.

 $\exists$ 

FOR PLATING	J.



THIS IS A C.A.D. GENERATED DRAWING TOLERANCE UNLESS OTHERWISE SPECIFIED DO NOT MAKE MANUAL REVISIONS TO MASTER. .X ±0.25 .XX ±0.13 .XXX ±0.05





3W3 / 3WK3

5W1 Male/Female

7W2 Male/Female





(1)

21W4 Male/Female

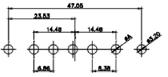


628-47W1224-1T5

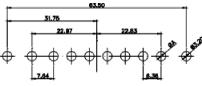
					, essa
		11W1 Male/Female	27W2 Male/Femal	e	
47.06 23.03 14.48 0 0 0 0 0 0 0 0 0 0 0 0 0	8W8 Female 53.50 53.50 72.83 72.97	33.30 16.65 9.70 8.31 9.70 8.3		83.50 31.75 2 15.24 ++++++++++++++++++++++++++++++++++++	, sere
	Image: Second constraints Image:				
CURRENT RATING / 10A / 2.2 20A / 3.3 30A / 3.7 40A / 4.2	/ ØA	23.63 13.85			<b>P</b>
				COMBO ASSEMBLY	
	COMBINA	TION D-SUB			019
			CHECKED:		
		ARE THE PROPERTY OF EDAC INC., AND			4
		OR USED AS THE BASIS FOR THE	DRAWING NUMBER: 628-47W	1224-1T5	ISSUE
LURRENT RATING / ØA 10A / 2.2 20A / 3.3 30A / 3.7	YOUR CONNECTION TO QUALITY & SERV	/ICE WITHOUT WRITTEN PERMISSION.	PART NUMBER: 628-47W	1224-1T5	1

5W5 Male

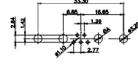
5W5 Female



8W8 Male



3.30



WITHOUT WRITTEN PERMISSION.



2011/65/EU FOR RoHS COMPLIANCY.

THIS IS A C.A.D. GENERATED DRAWING TOLERANCE UNLESS OTHERWISE SPECIFIED DO NOT MAKE MANUAL REVISIONS TO MASTER. .X ±0.25







25W3 Male









36W4 Female



13W3 Male











13W6 Male



43W2 Male



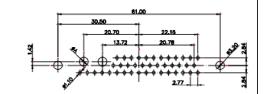


17W5 Female





47W1 Female

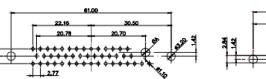



17W5 Male

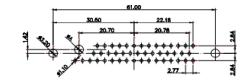
COMPLIANT











		SW REFERENCE NO.: 628 COMBO ASSEMBLY			
	COMBINATION D-SUB		DRAWN: C.B	DATE: JAN. 01/20	19
			CHECKED:	DATE:	
THIS SERIES FULLY CONFORMS TO	EDAC INC	THESE DRAWINGS AND SPECIFICATIONS ARE THE PROPERTY OF EDAC INC.,AND SHALL NOT BE REPRODUCED,OR COPIED OR USED AS THE BASIS FOR THE MANUFACTURE OR SALE OF APPARATUS WITHOUT WRITTEN PERMISSION.	SCALE: N.T.S	SHEET 4 OF	4
THE EUROPEAN UNION DIRECTIVES 2011/65/EU FOR RoHS COMPLIANCY.	YOUR CONNECTION TO QUALITY & SERVICE		DRAWING NUMBER: 628-47W1224-1T5		ISSUE
			PART NUMBER: 628-47W	1224-1T5	1



.XX ±0.13 .XXX ±0.05

9W4 Female

13W3 Female

