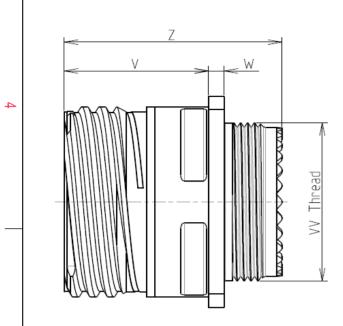
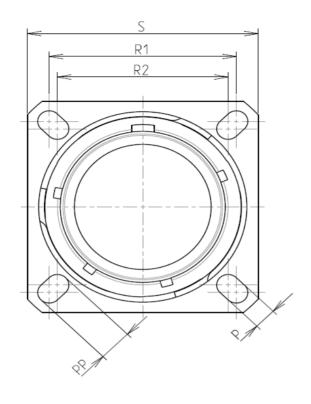
т	വ	н т	m	0







LAYOUT SHOWN AS

Keying Shown as example

CHARACTERISTICS

BASIC SERIES:

SHELL SIZE : 13

PLATING : F = Nickel

Н

SHELL TYPE : Square Flange Receptacle

CONTACT TYPE : Standard Crimp Contact

ယ

-Standard : Based on MIL-DTL-38999 Series III

	-Shell Material	: Aluminium			
	-Shell Plating	: Nickel			
	-Insulator	: Thermoplastic			
	-Contacts	: Copper Alloy			
	-Seals & Grommet	: Silicon Elastomer			
2	-Contact Plating	: Gold over copper Alloy 0.8µm minimum			
	-Durability	: 500 Mating cycles			
	-Delivered without Souriau contacts				
	-Temperature Range	: -65°C to +200°C			
	-Salt Spray	: 48 hours			
	-Mass	: 16.16 g ± 10%			

8D 0

G

13

F

35

S

F

Ν

L

Connector dimension		
Dim	Nominal	
Р	3.25±0.2	
PP	4.93±0.2	
R1	23.01	
R2	20.62	
S	28.6±0.3	
V	20.83+0/-1.25	
W	2.1/2.5	
Z	31.5 Max	
VV THREAD	M18x1-6g	

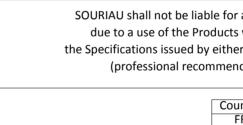
Delivered W/O Contacts

CONTACT LAYOUT : 13-35

CONTACT TYPE : SOCKET(500 Matings)

Е

ORIENTATION : N





Φ	1	A				
R				4		
0				3		
s EXAMPLE				0		
which does not co er of the Parties or I adation, technical n untry Jurisc	by a third party	ol List		2		
3F35SNL						
	<u></u>		MOD N°			
um Receptac		S				
	NPRDS / P 85 9			1		
J.COM	This document is the property of					
U DRG N°	1		SHEET			
F35SNL-C		A	1/2			
U	I	Π				

