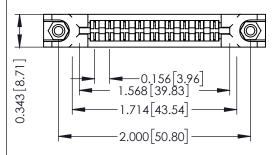
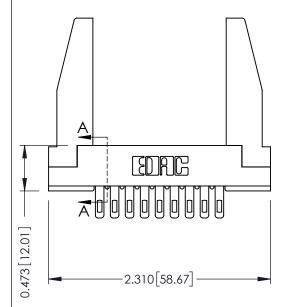
Mounting Option In-Line Card Guides **Contact Detail**

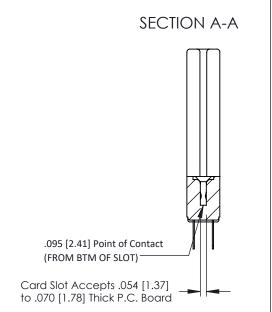
Wire Hole .087x.013(2.21x0.33) - Tail LG .282(7.16) .156 [3.96] Contact Spacing x .200 [5.08] Row Spacing





See Accompanying Pages for:

- **Contact Bend Details**
- **Mounting Options**



307 / 357 Card Edge Connector Part Number: 307-018-400-278				
	EDAC INC TORONTO, ONTARIO CANADA	THESE DRAWINGS AND SPEC ARE THE PROPERTY OF EDAI SHALL NOT BE REPRODUCEE OR USED AS THE BASIS FOI		

		THESE DRAWINGS AND SPECIFICATIONS ARE THE PROPERTY OF EDAC INCAND	SCALE:
	CANADA	SHALL NOT BE REPRODUCED,OR COPIED OR USED AS THE BASIS FOR THE	DRAWING
YOUR CONNECTION TO G		MANUFACTURE OR SALE OF APPARATUS WITHOUT WRITTEN PERMISSION.	3

OTILOTED.	D/III.	
SCALE: NTS	SHEET	1 OF 3
DRAWING NUMBER		ISSUE
307 Assembly		1

DATE:

J.LEE

307 ENG MASTER DATE: AUG. 11/09



