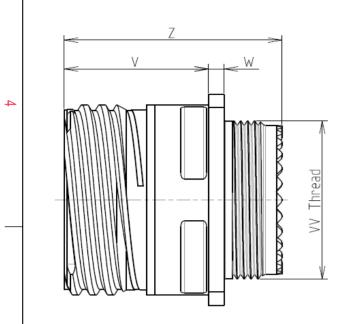
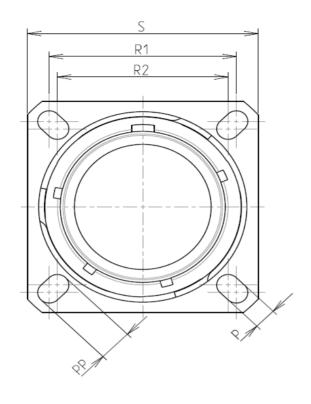
I	۵	п	m	D	0







LAYOUT SHOWN AS

Keying Shown as example

CHARACTERISTICS

ယ

 \sim

-Mass

BASIC SERIES:

SHELL SIZE : 25

SHELL TYPE : Square Flange Receptacle

PLATING : Z = Black Zinc Nickel

Н

CONTACT TYPE : Standard Crimp Contact

-Standard : Based on MIL-DTL-38999 Series III

-Shell Material	: Aluminium			
-Shell Plating	: Black Zinc Nickel			
-Insulator	: Thermoplastic			
-Contacts	: Copper Alloy			
-Seals & Grommet	: Silicon Elastomer			
-Contact Plating	: Gold over copper Alloy $0.8 \mu m$ minimum			
-Durability	: 500 Mating cycles			
-Delivered with Souriau contacts and Accessories				
-Temperature Range	: -65°C to +175°C			
-Salt Spray	: 500 hours			

: 49.21 g ± 10%

8D 0

G

25

Ζ

35

А

F

В

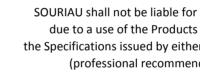
Connector dimension				
Dim	Nominal			
Р	3.91±0.2			
PP	6.15±0.2			
R1	38.1			
R2	34.93			
S	46±0.3			
V	20.07+0/-1.25			
W	2.1/3.2			
Z	31.5 Max			
VV THREAD	M37x1-6g			


ORIENTATION : B

CONTACT TYPE : PIN(500 Matings)

Е

CONTACT LAYOUT : 25-35





	ω	I	A					
		I						
	10000							
		0			4			
	60							
7		1						
		1						
S FY	AMPLE				3			
JLAF								
	non-conformit							
er of t	hich does not comply with of the Parties or by a third party							
idatio	on, technical n	otice.)						
intry R	Jurisdiction & Control List Not Listed							
5Z35AB								
				MOD N°				
		CUSTOME	R DRAWING					
um	Receptacl	e 8D seri	es					
ar	NPRDS / PROJECT							
~ •			59		1			
	This document is the property of							
I.CC	M	it mus commun						
	DRG N°	commun	icated without per	SHEET				
Z35AB-C				1/2				
	В		Α		J			

