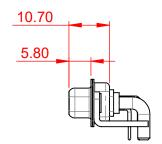


| TOLERANCE<br>UNLESS OTHERWISE<br>SPECIFIED |       |  |  |  |
|--|-------|--|--|--|
| .X   | ±0.25 |  |  |  |
| .XX  | ±0.13 |  |  |  |
| .XXX                                       | ±0.05 |  |  |  |

THIS IS A C.A.D. GENERATED DRAWING DO NOT MAKE MANUAL REVISIONS TO MASTER.



ISSUE NUMBER ORIGINAL



NOTES:

MATERIAL:

**HOUSING:** THERMOPLASTIC POLYESTER, UL94V-0

SHELL: STEEL, TIN PLATED

**CONTACT:** COPPER ALLOY, GOLD FLASH PLATED

**OPERATING TEMPERATURE:** -55°C ~ 125°C

POWER/CO-AX CONTACT RATING: 30A (CURRENT)

(IF PRESENT)

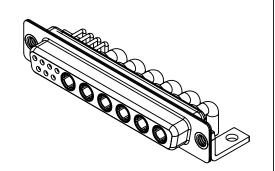
SIGNAL CONTACT CURRENT RATING: 5A PER CONTACT

SIGNAL CONTACT RESISTANCE:  $10m\Omega$  MAX.

**INSULATOR RESISTANCE:** 5000MΩ min.

**DIELECTRIC** 

WITHSTANDING VOLTAGE: 1000V AC rms



## **COMBINATION D-SUB**



EDAC INC TORONTO, ONTARIO CANADA

THESE DRAWINGS AND SPECIFICATIONS ARE THE PROPERTY OF EDAC INC..AND SHALL NOT BE REPRODUCED, OR COPIED OR USED AS THE BASIS FOR THE MANUFACTURE OR SALE OF APPARATUS WITHOUT WRITTEN PERMISSION.

| SW REFERENCE NO.: 630 C  | 30 COMBO ASSEMBLY  |  |  |  |  |
|--------------------------|--------------------|--|--|--|--|
| DRAWN: C.B               | DATE: JAN. 01/2019 |  |  |  |  |
| CHECKED:                 | DATE:              |  |  |  |  |
| SCALE: (IN C.A.D. 1:1)   | SHEET 1 OF 2       |  |  |  |  |
| DRAWING NUMBER: 630-13W6 | 6240-3TC ISSUE     |  |  |  |  |

630-13W6240-3TC

PART NUMBER:



10.67 3.20

> THIS SERIES FULLY CONFORMS TO THE EUROPEAN UNION DIRECTIVES 2011/65/EU FOR RoHS COMPLIANCY.

TOLERANCE UNLESS OTHERWISE SPECIFIED

.X ±0.25 .XX ±0.13 .XXX ±0.05

THIS IS A C.A.D. GENERATED DRAWING DO NOT MAKE MANUAL REVISIONS TO MASTER.



ISSUE NUMBER (1) ORIGINAL

00 2W2





5W1

00000 3W3







11W1

00000 5W5

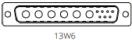




13W3







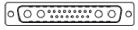


17W5









21W4









47W1

**COMBINATION D-SUB** 



EDAC INC TORONTO, ONTARIO CANADA

THESE DRAWINGS AND SPECIFICATIONS ARE THE PROPERTY OF EDAC INC..AND SHALL NOT BE REPRODUCED,OR COPIED OR USED AS THE BASIS FOR THE MANUFACTURE OR SALE OF APPARATUS WITHOUT WRITTEN PERMISSION.

|   | SW REFERENCE NO.:         | 630 C | 630 COMBO ASSEMBLY |      |       |       |   |
|---|---------------------------|-------|--------------------|------|-------|-------|---|
|   | DRAWN: C.B                |       | DATE:              | JAN. | 01/20 | 19    |   |
|   | CHECKED:                  |       | DATE:              |      |       |       |   |
|   | SCALE: N.T.S              |       | SHEET              | 2    | OF    | 2     |   |
| ) | DRAWING NUMBER: 630-13W62 |       | 6240-3T0           |      |       | ISSUI | E |

630-13W6240-3TC

PART NUMBER: