



# SPECIFICATION FOR APPROVAL

CUSTOMER			
NOMINAL FREQUENCY	27.000000 MHz		
PRODUCT TYPE	TYPE FL 3.2x2.5 SEAM SEALED CRYSTAL		
SPEC. NO. ( P/N )	FL2700134Q		
CUSTOMER P/N			
ISSUE DATE	October 2, 2017		
VERSION	Α		

APPROVED	PREPARED	QA	
Brenda	Nikhi Lu	Dong Jang	

# **Diodes Incorporation**

No.2, Ziqiang 5th Rd., Zhongli Industrial Park, Zhongli Dist., Taoyuan City 32063, Taiwan (R.O.C.)

TEL: 886-3-451-8888 FAX: 886-3-461-3865 http://www.diodes.com

- \*Pb-free
- \*RoHS Compliant
- \*HF-Halogen Free
- \*REACH Compliant
- \*AEC-Q200 Compliant

E0-R-4-014 Rev. F

FL2700134Q

VER. A 2-Oct-17

# **VERSION HISTORY**

Version No.	Version Date	Customer Receipt Date	Supplier Receipt Date	Description	Notes
Α	Oct.2,2017			Initial Release	

# FL2700134Q

VER. A 2-Oct-17

## **ELECTRICAL SPECIFICATIONS**

Item	Symbol	Specifications	Units	Notes
Nominal Frequency	Fn	27.000000	MHz	
Mode of Oscillation	MO	AT Cut-Fundamental		
Calibration Load Capacitance	CL	12	pF	
Calibration Tolerance	FL	±20	ppm	at 25°C±3°C
Operating Temperature Range	TR	-40 to +125	°C	
Frequency Stability (Frequency Deviation over the Operating Temperature Range)	F/T	±50	ppm	Reference to the Frequency at 25°C
Operating Drive Level		10	μW	
Maximum Drive Level		100	μW	
Equivalent Series Resistance	ESR	50	Ω	Max
Shunt Capacitance	C0	5	pF	Max
Aging at 25°C		±3	ppm	Max, 1st year
Storage Temperature		-55 to +125	°C	
Insulation Resistance		500	МΩ	Min

\* This product doesn't include harmful substance that stipulated by SONY SS-00259 Level 1 and S-AT2-001 Level 1 standard. RoHS Compliant (Pb - Free).

# FL2700134Q

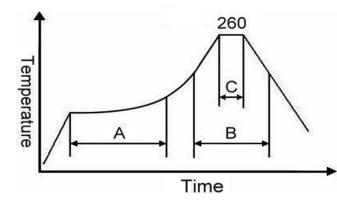
VER. A 2-Oct-17

#### **AEC-Q200 RELIABILITY TEST SPECIFICATIONS:**

- 1. Initial
- 1.1 Physical Dimensions: JESD22, Method JB1-100
- 1.2 External Visual: MIL-STD-883, Method 2009
- 1.3 Freq. Vs. Temperature: Per Specification/Datasheet
- 2. Mechanical
- 2.1 Mechanical Shock: MIL-STD-202 Method 213
- 2.2 Vibration: MIL-STD-202 Method 204
- 2.3 Solderability: J-STD-002
- 2.4 Board Flex: AEC Q200-005
- 2.5 Terminal Strength (SMD): AEC Q200-006
- 3.Environmental
- 3.1 Temp Cycle: JESD22, Method JA-104
- 3.2 Resistance to Solder Heat: MIL-STD-202 Method 210
- 3.3 High Temperature Operating Life: MIL-STD-202, Method 108
- 3.4 High Temp Exposure: MIL-STD-202, Method 108
- 3.5 High Temp & High Humidity: MIL-STD-202, Method 103
- 3.6 Thermal Shock: MIL-STD-202, Method 107

#### SUGGESTED IR REFLOW PROFILE

\*As per IPC-JEDEC J-STD-020D



N	•	·	

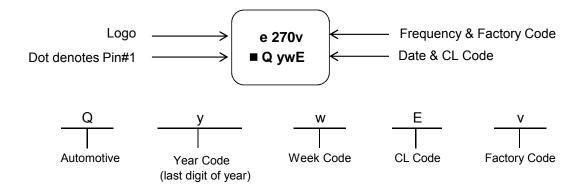
	Stage	Temperature	Time
Α	Preheat	150~200°C	60~120 Sec
В	Primary Heat	217°C	60~150 Sec
С	Peak	260°C	10 Sec



### FL2700134Q

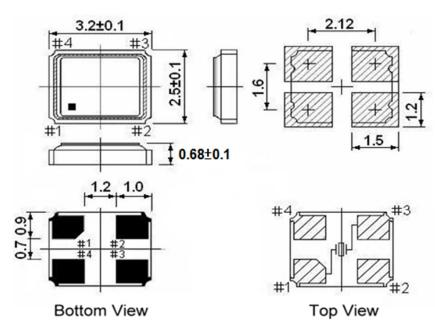
VER. A 2-Oct-17

#### **MARKING**



#### **MECHANICAL DRAWINGS** (Scale: None. Dimensions are in mm.)

#### **Recommended Land Pattern**



\*\* Recommended - Pin 1 & 3 : CRYSTAL Pin 2 & 4 : GND

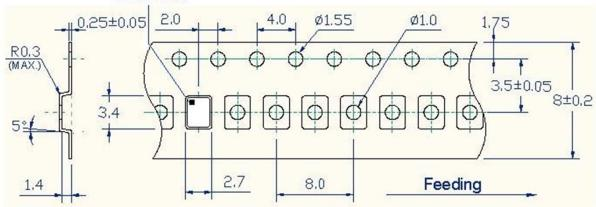
#### Notes:

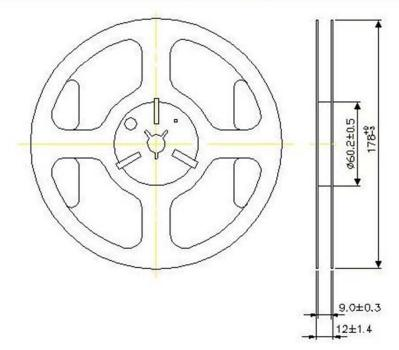
- Package drawings are for reference only, and the appearances of objects may vary.
  Actual packages are based on the real product.
- 2. The marking dot denotes Pin#1.
- 3. The position and shape of the chamfer pin may vary and are based on the real product.



## Tape & Reel

## Index Mark





- 1. 230mm minimum leafer which consist of carrier and/or tape followed by a minimum of 160mm of empty carrier tape sealed with cover tape.
- 2. 160mm minimum trailer of empty carrier tape sealed with cover tape.

# **TYPE FL 3.2x2.5 SEAM SEALED CRYSTAL** FL2700134Q VER. A 2-Oct-17 **PACKING** Start **Begin** End 3000pcs-Product Tape Inner Packing Carton Blue Qualified Label Storeroom Label Storeroom Label Storeroom Label Deliver Packing Carton (L29\*W24\*H30) Green Qualified Label

