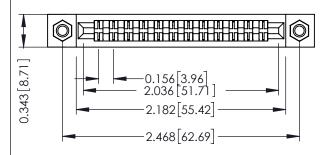
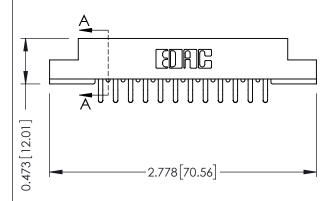
Mounting Option M3-0.5 Metric Threaded Inserts **Contact Detail**

Extender Board Bend (Code 520 Contacts) .156 [3.96] Contact Spacing x .200 [5.08] Row Spacing





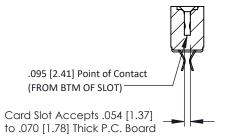
See Accompanying Pages for:

- **Contact Bend Details**
- **Mounting Options**

SECTION A-A

307 ENG MASTER DATE: AUG. 11/09

SHEET 1 OF 3



307 / 357 Card Edge Connector Part Number: 357-024-556-207				ACAD REFERENCE NO.	
				DRAWN:	J.LEE
				CHECKED:	
SNAG	EDAC	–	THESE DRAWINGS AND SPECIFICATIONS ARE THE PROPERTY OF EDAC INC.,AND SHALL NOT BE REPRODUCED,OR COPIED OR USED AS THE BASIS FOR THE	SCALE:	NTS
		CANADA SHALL N OR USED MANUFAC		DRAWING	NUMBER
OUR CONNECTION TO	071111		MANUFACTURE OR SALE OF APPARATUS WITHOUT WRITTEN PERMISSION.	3	07 Assembly



