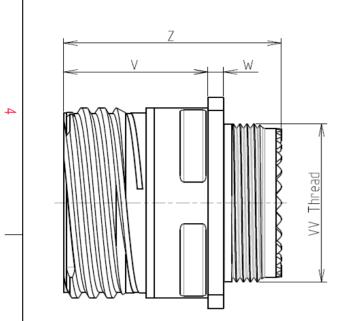

Ŧ	۵	нт – – – – – – – – – – – – – – – – – – –	m	0







LAYOUT SHOWN AS

Keying Shown as example

## CHARACTERISTICS

ယ

 $\sim$ 

-Mass

BASIC SERIES:

SHELL SIZE : 11

SHELL TYPE : Square Flange Receptacle

PLATING : K = Passivated

Н

CONTACT TYPE : Standard Crimp Contact

-Standard : Based on MIL-DTL-38999 Series III

-Shell Material : Stainless Steel -Shell Plating : Passivated -Insulator : Thermoplastic -Contacts : Copper Alloy : Silicon Elastomer -Seals & Grommet -Contact Plating : Gold over copper Alloy 0.8µm minimum -Durability : 500 Mating cycles -Delivered with Souriau contacts and Accessories : -65°C to +200°C -Temperature Range -Salt Spray : 500 hours

: 32.59 g ± 10%

8D 0

G

11

Κ

05

В

F

С

Connector dimension			
Dim	Nominal		
Р	3.25±0.2		
РР	4.93±0.2		
R1	20.62		
R2	18.26		
S	26.2±0.3		
V	20.83+0/-1.25		
W	2.1/2.5		
Z	31.5 Max		
VV THREAD	M15x1-6g		


ORIENTATION : C

CONTACT LAYOUT : 11-05

CONTACT TYPE : SOCKET(500 Matings)

Е

SOURIAU shall not be liable for due to a use of the Products the Specifications issued by either (professional recommend



	Φ		Þ		
					4
AS EXA	AMPLE				3
s which er of t indation untry FR	non-conformit ch does not co che Parties or b on, technical n Jurisd	mply with by a third part			2
				MOD N°	
Stee	CUSTOMER DRAWING   vel Receptacle 8D series   NPRDS / PROJECT   859				
	COM This document is the property of SOURIAU it must not be reproduced or communicated without permission				
	DRG N° 5BC-C			SHEET 1/2	
	В		А		J

	т	۵	п	т		0	
		Contact Layout				Pan	nel Cutou
4	×.	$ \begin{array}{c} & & & \\ & $				SQUARE FLANGE RECEPTACLE (TYPE 0) REAR MOUNTING	
	Conta positio ID A B C C D E Shell Arrangement Numb	X-axis   Y-axis     (mm)   (mm)     +065 (1.65)   +056 (1.42)     +.113 (2.87)  065 (1.65)     +.000 (0.00)  130 (3.30)    113 (2.87)  065 (1.65)    065 (1.65)   +.056 (1.42)	1		2		<u></u>
ى ى	size no. conta 11 -5 5					Dim ØA ØAA R1 ØT	
	-						
						SOURIAU shall not be liabl due to a use of the Proc the Specifications issued by (professional recom	ducts wh either of
N						[	Countr FR
					A 06-10	-2016 First Release	011
					ISS DA Designed By:	TE Latest modification - by Date:	
					SCALE	Stainle	
-					NA	Tolera ±-	ances:
					SOURI		
		1	1		FORMAT A3		RIAU )11K(
	Н	G	F F	E \	D	C	

