ONSEMÍ Silicon Carbide (SiC) Schottky Diode – EliteSiC, 6 A, 650 V, D2, D2PAK-2L

FFSB0665B

Silicon Carbide (SiC) Schottky Diodes use a completely new technology that provides superior switching performance and higher reliability compared to Silicon. No reverse recovery current, temperature independent switching characteristics, and excellent thermal performance sets Silicon Carbide as the next generation of power semiconductor. System benefits include highest efficiency, faster operating frequency, increased power density, reduced EMI, and reduced system size and cost.

Features

- Max Junction Temperature 175°C
- Avalanche Rated 24.5 mJ
- High Surge Current Capacity
- Positive Temperature Coefficient
- Ease of Paralleling
- No Reverse Recovery / No Forward Recovery
- These Devices are Pb–Free, Halogen Free/BFR Free and are RoHS Compliant

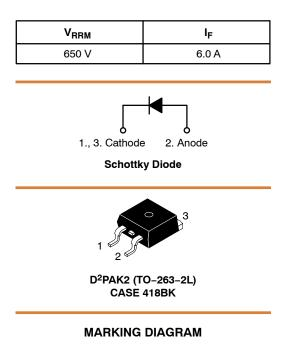
Applications

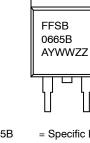
- General Purpose
- SMPS, Solar Inverter, UPS
- Power Switching Circuits

MAXIMUM RATINGS (T_J = 25° C unless otherwise noted)

Parameter		Symbol	Value	Unit	
Peak Repetitive Reverse Voltage	V _{RRM}	650	V		
Single Pulse Avalanche Energy ($I_{L(pk)} = 9.9 \text{ A}, L = 0.5 \text{ mH}, V = 50$	E _{AS}	24.5	mJ		
Continuous Rectified Forward	@ T _C < 150	١ _F	6.0	А	
Current	@ T _C < 135		8.0		
Non-Repetitive Peak Forward Surge Current	T _C = 25°C t _P = 10 μs	I _{FM}	523	А	
	T _C = 150°C t _P = 10 μs		467		
Non-Repetitive Forward Surge Current (Half-Sine Pulse)	T _C = 25°C t _P = 8.3 ms	I _{FSM}	45	A	
Power Dissipation	T _C = 25°C	P _{tot}	61	W	
	T _C = 150°C		10		
Operating Junction and Storage T Range	T _J , T _{stg}	–55 to +175	°C		

Stresses exceeding those listed in the Maximum Ratings table may damage the device. If any of these limits are exceeded, device functionality should not be assumed, damage may occur and reliability may be affected.





FFSB0665B =

A YWW

ΖZ

- = Specific Device Code
- = Assembly Site
- = Date Code (Year & Week)
 - = Lot Code

ORDERING INFORMATION

See detailed ordering and shipping information on page 2 of this data sheet.

FFSB0665B

THERMAL CHARACTERISTICS

Parameter	Symbol	Value	Unit
Thermal Resistance, Junction-to-Case, Max.	$R_{\theta JC}$	2.46	°C/W

ELECTRICAL CHARACTERISTICS (T_J = 25° C unless otherwise noted)

Parameter	Symbol	Test Conditions	Min	Тур	Max	Unit	
ON CHARACTERISTICS							
Forward Voltage	V _F	$I_F = 6.0 \text{ A}, \text{ T}_J = 25^{\circ}\text{C}$		1.38	1.7	V	
		$I_F = 6.0 \text{ A}, T_J = 125^{\circ}\text{C}$		1.53	2.0		
		$I_F = 6.0 \text{ A}, T_J = 175^{\circ}\text{C}$		1.67	2.4		
Reverse Current	I _R	$V_{R} = 650 \text{ V}, \text{ T}_{J} = 25^{\circ}\text{C}$		0.5	40	μA	
		$V_{R} = 650 \text{ V}, \text{ T}_{J} = 125^{\circ}\text{C}$		1.0	80		
		$V_{R} = 650 \text{ V}, \text{ T}_{J} = 175^{\circ}\text{C}$		2.0	160		

CHARGES, CAPACITANCES & GATE RESISTANCE

Total Capacitive Charge	Q _C	V _C = 400 V	16	nC
	C _{tot}	V _R = 1 V, f = 100 kHz	259	pF
		V _R = 200 V, f = 100 kHz	29	
		V _R = 400 V, f = 100 kHz	22	

Product parametric performance is indicated in the Electrical Characteristics for the listed test conditions, unless otherwise noted. Product performance may not be indicated by the Electrical Characteristics if operated under different conditions.

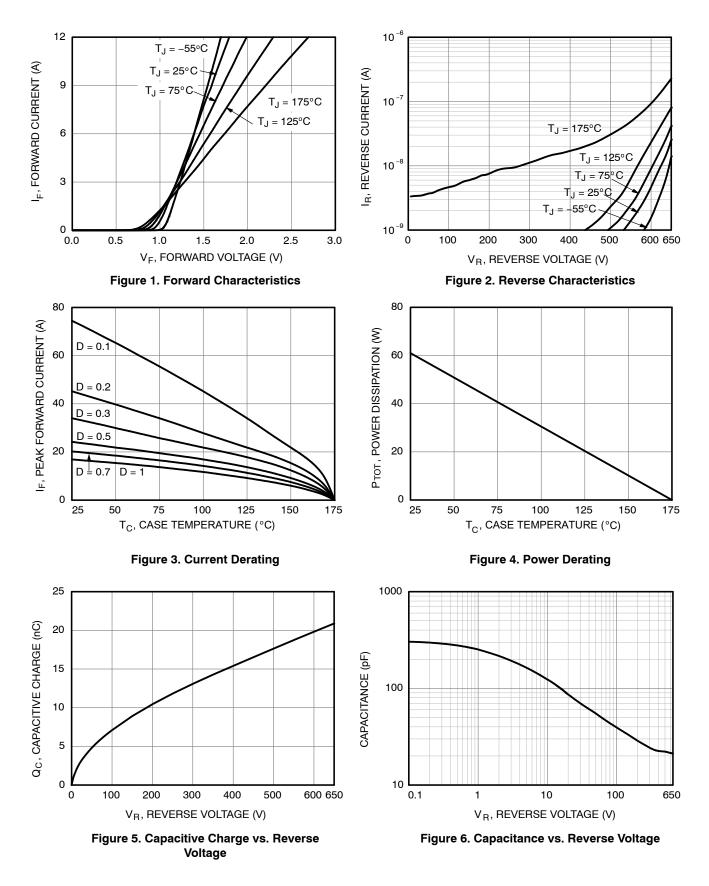
PACKAGE MARKING AND ORDERING INFORMATION

Part Number	Top Marking	Package	Packing Method	Reel Size	Tape Width	Quantity
FFSB0665B	FFSB0665B	D ² PAK2 (TO-263-2L)	Tape & Reel [†]	330 mm	24 mm	800 Units

+For information on tape and reel specifications, including part orientation and tape sizes, please refer to our Tape and Reel Packaging Specifications Brochure, <u>BRD8011/D</u>.

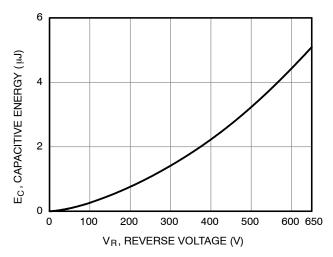
FFSB0665B

TYPICAL CHARACTERISTICS



FFSB0665B

TYPICAL CHARACTERISTICS





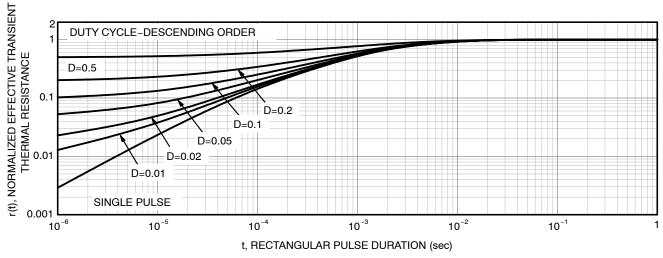
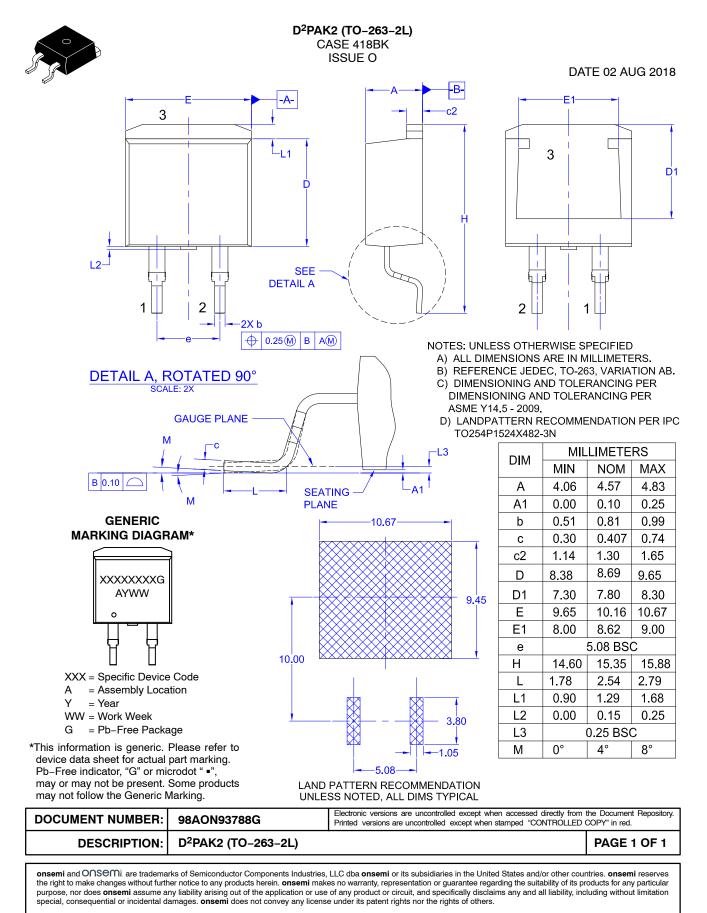


Figure 8. Junction-to-Case Transient Thermal Response

onsemí



onsemi, ONSEMI, and other names, marks, and brands are registered and/or common law trademarks of Semiconductor Components Industries, LLC dba "onsemi" or its affiliates and/or subsidiaries in the United States and/or other countries. onsemi owns the rights to a number of patents, trademarks, copyrights, trade secrets, and other intellectual property. A listing of onsemi's product/patent coverage may be accessed at <u>www.onsemi.com/site/pdf/Patent_Marking.pdf</u>. onsemi reserves the right to make changes at any time to any products or information herein, without notice. The information herein is provided "as-is" and onsemi makes no warranty, representation or guarantee regarding the accuracy of the information, product features, availability, functionality, or suitability of its products for any particular purpose, nor does onsemi assume any liability arising out of the application or use of any product or circuit, and specifically disclaims any and all liability, including without limitation special, consequential or indental damages. Buyer is responsible for its products and applications using onsemi products, including compliance with all laws, regulations and safety requirements or standards, regardless of any support or applications information provided by onsemi. "Typical" parameters which may be provided in onsemi data sheets and/or specifications can and do vary in different applications and actual performance may vary over time. All operating parameters, including "Typicals" must be validated for each customer application by customer's technical experts. onsemi does not convey any license under any of its intellectual property rights nor the rights of others. onsemi products are not designed, intended, or authorized for use as a critical component in life support systems or any FDA Class 3 medical devices or medical devices with a same or similar classification. Buyer shall indemnify and hold onsemi and its officers, employees, subsidiaries, affiliates, and distributors harmless against all claims, costs,

ADDITIONAL INFORMATION

TECHNICAL PUBLICATIONS:

Technical Library: www.onsemi.com/design/resources/technical-documentation onsemi Website: www.onsemi.com

ONLINE SUPPORT: <u>www.onsemi.com/support</u> For additional information, please contact your local Sales Representative at <u>www.onsemi.com/support/sales</u>